

A collection of quality <u>3 & 4 bedroom</u> homes in a private development.





Lilford Gardens is situated towards the north of the city within the popular residential area of West Park.

The area boasts excellent connectivity to reputable schooling and a wide range of local amenities including: a general store, DIY store, Post Office, bars/public houses and a variety of takeaway establishments.

Derriford Hospital and the Nuffield Health Plymouth Hospital are some three miles distant and only a short drive from West Park whilst a local bus route provides easy access to Plymouth City Centre and beyond. West Park is also within immediate reach of the A38 dual carriageway which provides easy access to Cornwall and the rest of the country via the M5.

## CROWNHILL RD





This project is registered with ICW and offers a 10-year structural warranty with each new home. ICW is a leading UK provider of building warranties for new homes.

100.00

www.i-c-w.co.uk

ICW

Specification General Internal

SAP ratings	A on plots 6,17,17a,25, all other plots are SAP rating B
Walls	Painted finish - Dulux Timeless Matt Emulsion
Woodwork	Painted finish – Dulux White Satin
Doors	5 vertical panel doors painted Matt grey with
	stainless steel hinges
Ironmongery	Polished and satin chrome handles on rose

## Kitchen & Utility

Supplier	Howdens	
Style	Clerkenwell Handleless Kitchen	
Choice of units	A selection of base and high-level	units
Worktop	Contemporary 22mm worktops with upstand	
Splashback	Opaque black glass	
Appliances:	<ul> <li>4 Beds</li> <li>Built inDouble Oven from Hotpoint or similar</li> <li>Induction Hob</li> <li>Extractor</li> <li>Integrated Dishwasher</li> <li>Space and Plumbing for Washing Machine (unless in utility)</li> </ul>	<ul> <li>3 Beds</li> <li>Single built under Oven from Hotpoint or similar</li> <li>Induction Hob</li> <li>Extractor</li> <li>Removable unit &amp; plumbing for</li> <li>Dishwasher</li> <li>Space and Plumbing for Washing Machine</li> </ul>
Sink	Drayton SS 1.5 bowl sink with drainer	
Тар	Chrome Rienza mixer tap	
Flooring	Vinyl flooring Tarkett Modern Living or Homestyle range or equivalent, kitchen and wet rooms only	

## Bathroom & Ensuite

Manufacture	- Saneux & Vado
Washbasin	Vita basin with Vado Vala mono mixer tap
Shower Cubic	e Merlyn Ionic 1200 Sliding door Vado Sirkel round shower
WC	Matteo rimless BTW Pan with concealed cistern with Flushe 2.0 dual flush plate in chrome
Flooring	Vinyl flooring Tarkett Modern Living or Homestyle range or equivalentt, kitchen and wet rooms only
Tiling	Tiling and splashback to the basin

## Mechanical, Technical & Electrical

Heating	Boiler with dual zone Halo wi-fi controls. <b>Radiators</b> - Stelrad Compact in Select White Finish fitted with thermostatic valves. <b>Towel rail</b> – White or Chrome towel rails
Lighting	Mains LED white down lighters to bathrooms & en-suites
Media	BT/Virgin broadband fibre, Aerial loft wiring only, Media points in lounge and bedroom 1

## Exterior

Lighting	External light to front door and rear led floodlight.
Exterior Doors	Anthracite omposite Front Door – Cottage slab style with 'Secure By Design' MPL4 lock set /chrome numbers
Windows	UPVC anthracite grey with push button chrome locking handles and stainless-steel hinges
Gardens &	Grey Riven paving slabs – front path & rear patio
Garage	Rear gardens topsoiled, rear tap. Power and lighting, roller Garage door, provision to add electric car charger.

# House Type 1

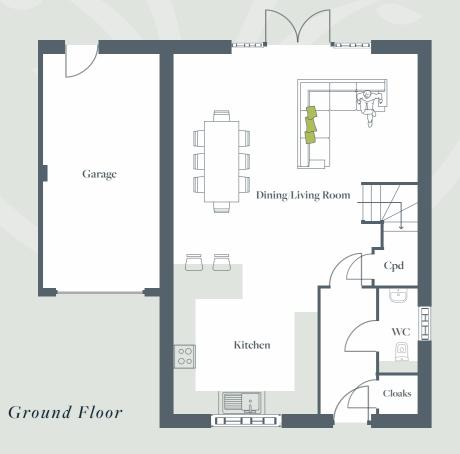
Plot 24\*, 26, 28, 31, 32 \*same house type, slightly larger footprint)

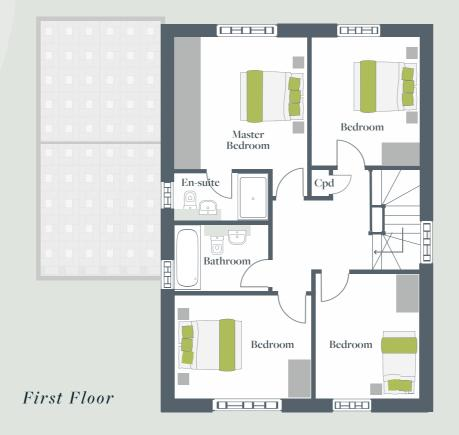
#### Ground Floor

Living/Dining -	6.4m x 6.1m, 21' x 20'	
Kitchen –	3.7m x 3.3m, 12'2" x 10'10"	
Mast Bedroom - 3.5m x 3.5m, 11'6" x 11'6"		
Ensuite –	2.5m x 1.3m, 8'2" X 4'3"	
Garage -	3m x 6m, 9'10" x 19'8"	

## First Floor

Bedroom 2 -	3.6m x 2.7m, 11'10" x 8'10"
Bedroom 3 -	2.8m x 3.3m, 9'2" x 10'10"
Bedroom 4 -	2.7m x 3.2m, 8'10" x 10'6"
Bathroom -	2.5m x 1.7m, 8'2" x 5'7"









House Type 3

## Plot 6, 25

#### Ground Floor

Lobby -	2.85m 1.65m, 9'4" x 5'5"
WC -	1.75m x 1.6m, 5' 8" x 5'2"
Living Room -	5.3m x 4.55m, 17'4" x 14' 7"
Kitchen / Diner -	6.4m x 4.1m, 20' 11" x 13'5"
Utility Room -	4.15m x 1.6m, 13'5 x 5'2"
Garage –	3.1 m x 5.8m, 10'1 x 19.0"

#### First Floor

Mast bedroom	3.9m x 3.6m, 12' 9" x 11'9"
Dressing Room -	- 2.8m x 3.25m, 13'9" x 10'5"
En-suite -	3.2m x 1.2m , 10'5" x 3'11"
Bedroom 2 -	4.2m x 2.7m, 13'9" x 8'10"
Bedroom 3 -	3.5m x 2.7m, 11'5 x 8'10"
Bedroom 4 -	2.7m x 2.4m, 8'10" x 7'10"
Bathroom –	2.5m x 2.3m, 8'2" x 7'6"
Storage/Void -	1.55m x 5.8m, 5'1" x 19'

## House Type 2 Plot 1, 2, 4, 12

#### Ground Floor

Kitchen –	3.75m x 3.3m , 12'2" x 10'10"
Living / Dining Room -	6.4m x 6.1m , 21' x 20'
Utility Room –	2.8m x 2.1m, 9'2" x 6'10"
Garage -	5.9m x 3m, 19' 4" x 9'10"

#### First Floor

Mast Bedroom -	3.5m x 3.5m - 11'6" x 11'6"
En- Suite -	2.4m x 1.26m - 7'10 x 4'1"
Bedroom 2 -	2.8m x 3.3m - 9'2" x 10'10
Bathroom –	2.4m x 1.7m - 7'`10" x 5'6'
Bedroom 3 -	3.6m x 2.7m - 11'10" x 8'10
Bedroom 4 -	2.7m x 3.2m, 8'10" x 10'5

## House Type 4 Plot 3

#### Ground Floor

Kitchen -	4m x 3.3m , 13'1" x 10'8"
Living / Dining Room -	6.6m x 6.1m , 22' x 20'
Utility Room -	2.8m x 1.9m, 9'1" x 6'2"
Garage -	3.1m x 5.9m, 10' 1" x 19'3"

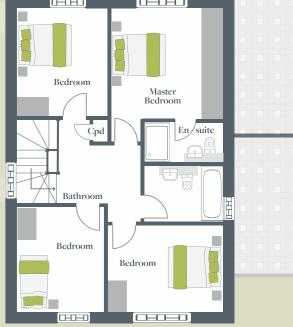
#### First Floor

Mast Bedroom -	3.7m x 3.7m - 12'1" x 12'1"
En- Suite -	2.4m x 1.26m - 7'8 x 4'1"
Bedroom 2 -	2.8m x 3.6m - 9'1" x 11'8"
Bathroom -	2.4m x 1.7m - 7'`8" x 5'5'
Bedroom 3 -	3.8m x 2.7m - 12'4" x 8'8'
Bedroom 4 -	2.7m x 3.2m, 8'8" x 10'5"



Ground Floor

First Floor





# House Type 6, 7 Plot 18, 18a, 19

#### Ground Floor

Kitchen –	2.5m x 3.1m, 8'2 x 10'1"
Lounge / diner -	4.7m x 7m, 15'5 x 22'9"
Ground kitchen -	3.1m x 3.2m, 10'1 x 10'4"
Lounge/diner -	5.5m x 5.3m, 18'0 x 17'3

#### Ground Floor - Plot 19

Kitchen –	3.1m x 3.2m, 10'1 x 10'4"
Lounge / diner -	5.5m x 5.3m, 18'0 x 17'3

#### First floor

Bedroom 1 -	3.4m x 3.6m, 11'1 x 11'8"
Bed 2 –	3.4m x 3.5m, 11'1 x 11'5"
Bed 3 –	1.9m x 3m, 6'2 x 9'8"

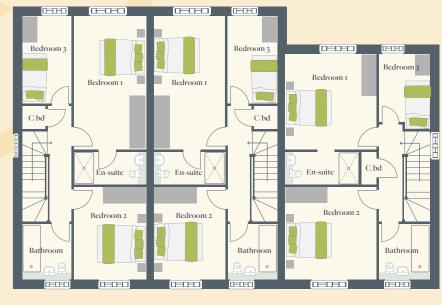
#### First floor -Plot 19

Bedroom 1 -	3.4m x 3.6m, 11'1 x 11'8"
Bed 2 –	3.4m x 3.5m, 11'1 x 11'5"
Bed 3 –	1.9m x 3m, 6'2 x 9'8"

<mark>Gr</mark>ound Floor



First Floor



Plot 18

Plot 19 - HT 7

Plot 18

Plot 18A

*Plot 19 - HT 7* 



# House Type 6

## Plot 17, 17a

#### Ground Floor

Kitchen –	2.5m x 3.1m, 8'2 x 10'1"
Lounge / diner - 4.7m x 7m, 15'5 x 22'9"	
Ground kitchen - 3.1m x 3.2m, 10'1 x 10'4"	
Lounge/diner -	5.5m x 5.3m, 18'0 x 17'3"

## First floor

Bedroom 1 -	3.4m x 3.6m, 11'1 x 11'8"
Bed 2 –	3.4m x 3.5m, 11'1 x 11'5"
Bed 3 –	1.9m x 3m, 6'2 x 9'8"

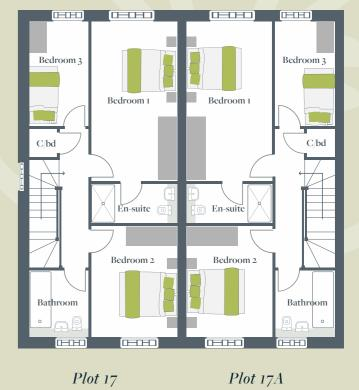
## Ground Floor



Plot 17



## First Floor



Plot 17







FOR ALL ENQUIRIES

01752 278499

newhomes@langtownandcountry.com

langtownandcountry.com

Floor plans: Whilst every attempt has been made to ensure the accuracy of the floor plans contained here, measurements of doors, windows, rooms and any other items are approximate, therefore no responsibility is taken for any error, omission or misstatement. These plans are for illustrative purposes only and should be used as such by any prospective purchaser. The services, systems and appliances shown have not been tested and no guarantee as to their operability or efficiency can be given.