2.51m x 1.94m (8'2" x 6'4")

Fitted with a white three piece suite comprising low flush w.c., vanity wash basin with storage cupboard beneath, panelled bath with shower and screen above, tiled walls, tiled floor. Airing cupboard housing insulated hot water tank, double glazed window, ladder effect heated towel rail, mirror fronted medicine cabinet, recess ceiling lighting and extractor fan.

TO THE OUTSIDE

Block paved and gravel driveway provides generous offroad parking for several vehicles and access to:-

DETACHED DOUBLE GARAGE

4.9m x 4.7m (16'0" x 15'5")

With manual up and over front door, light and power laid on.

GARDENS

Decorative front garden set largely to lawn with shaped and neatly maintained borders of gravel and a range of flowering bushes and shrubs along with attractive climbing ivy to the side of the front door. Hand gate to the side of the property with gravelled pathway provides space for bin store and log store.



Rear garden is set largely to lawn with timber fencing abutting the open green playing field of the local primary school. Flagged patio area complete with brick built outdoor fitted kitchen with wood fired pizza oven, solid granite worksurface, recess for undercounter drinks fridge and gas fired barbecue inset with additional lighting and power sockets, Belfast sink with water supply provides a perfect space for 'al-fresco' dining in the summer months. Storage space to the side of the property along with personnel side door onto private lane, a further flagged patio area provides excellent spot for seating and relaxation, looking westerley and enjoying taking in the sunset.

COUNCIL TAX

Band E (from internet enquiry).

GENERAL

Room measurements in these particulars are only approximations and are taken to the widest point.

None of the services fittings or equipment referred to in these particulars have been tested and we are therefore unable to comment as to their condition or suitability. Any intending purchasers should satisfy themselves through their own enquiries.


Please note: Only the fixtures and fittings specifically mentioned in these particulars are included in the sale of the property.

Photographs depict only certain parts of the property. It should not be assumed that the contents/furnishings, furniture etc photographed are included in the sale.

VIEWING

By appointment with the Chartered Surveyors Renton & Parr at their offices, Market Place, Wetherby. Telephone (01937) 582731

Details prepared November 2023



MISREPRESENTATION ACT

Renton & Parr Ltd for themselves and for the Vendors or lessors of this property whose agents they give notice that :-

- The particulars are set out as a general outline only for the guidance of intending purchasers or lessees, and do not
 constitute, nor constitute part of, an offer or contract.
- 2. All descriptions, dimensions, references to condition and necessary permission for use and occupation, and other details are given in good faith and are believed to be correct but any intending purchasers or tenants should not rely on them as statements or representations of fact but must satisfy themselves by inspection or otherwise as to the correctness of each of them
- No person in the employment of Renton & Parr Ltd has any authority to make or give any representation or warranty
 whatever in relation to this property.





Long Marston ~ Fairfax House, Angram Road, YO26 7LR

Extended and modernised by the current owners, this well-presented and tastefully decorated family home enjoys private and landscaped gardens in the popular village of Long Marston.

Conveniently located within easy commute of Wetherby and York.

- Four-bedroom detached family home
- Stunning open plan kitchen dining family room extension
- Master bedroom with fitted wardrobes and ensuite shower
- Landscaped gardens with patio seating area
- Excellent brick built outdoor kitchen ideal for BBQ and entertaining
- Off-road parking and detached double garage

£630,000 PRICE REGION FOR THE FREEHOLD











CHARTERED SURVEYORS
ESTATE AGENTS
VALUERS

01937 582731

sales@rentonandparr.co.uk rentonandparr.co.uk



Long Marston is a village almost midway between Wetherby and York and within easy commuting distance of Yorkshire centres with the A1/M1 link road close by. There is a Primary School, and Church with an excellent choice of shops and sporting facilities nearby in the Market Town of Wetherby and the City of York.

DIRECTIONS

Travelling from Wetherby along the B1224 towards York. After approximately 7 miles turn right into Angram Road opposite the Sun Inn. Fairfax House is then located on the left hand side before reaching Long Marston primary school.

THE PROPERTY

Extended to the rear with a stunning open plan family kitchen diner along with outdoor pizza oven and BBQ makes this an ideal property for both indoor and outdoor entertaining.



Benefitting from oil fired central heating and double glazed windows and doors, the accommodation in further detail giving approximate room sizes comprises:-

GROUND FLOOR

ENTRANCE HALLWAY

Entering through double glazed front door into entrance hallway with turned staircase to first floor with two handy storage cupboards, cloaks store, double radiator to side, two pendant light fittings and ceiling cornice. Attractive natural stone tiling extending from hallway through into open plan kitchen diner, decorative dado rail with timber panelling beneath.

DOWNSTAIRS W.C.

Fitted with modern white suite comprising low flush w..c., pedestal wash basin, double glazed window, double radiator, part tiled walls with tiled floor, central light

fitting. Storage cupboard housing Grant oil fired central heating boiler, storage shelving above.

LIVING ROOM

6m x 3.4m (19'8" x 11'1")

With replacement double glazed window overlooking front garden, double radiator, feature fireplace with polished stone hearth and surround, timber mantle piece with AGA cast iron fire inset. Two pendant light fittings and decorative ceiling cornice.



STUDY

3.45m x 1.28m (11'3" x 4'2")

A useful home office space with double glazed window to side, single radiator, attractive panelling to walls, wood effect porcelain tiled flooring, central pendant light fitting.

OPEN PLAN LIVING KITCHEN/DINER

6.9m x 6.9m (22'7" x 22'7") max overall A simply stunning bright and airy entertaining space, separated to:-

KITCHEN AREA

6.44m x 3.22m (21'1" x 10'6")



Fitted with a modern Shaker style kitchen comprising wall and base units, cupboards and drawers, solid granite work surfaces with matching up-stands and central island unit with work surface overhang to create bar stool seating. Integrated appliances include Neff double oven, Neff induction hob with extractor hood above, undercounter dishwasher, integrated fridge and integrated freezer, inset Franke stainless steel sink unit with Quooker instant hot water tap above. Pendant light fitting above island unit, further recess ceiling lighting and attractive lantern window. Beautiful aluminium framed patio door overlooking rear garden, ceiling cornice.

FAMILY AREA

6.9m x 3.46m (22'7" x 11'4") max

An excellent family living space with in-built T.V. stand and media surround with shelving either side. Aluminium framed patio doors onto rear garden, additional double glazed lantern roof light, recess ceiling lighting and decorative ceiling cornice.



UTILITY

A bespoke utility area with space and plumbing for automatic washing machine and tumble dryer, both cleverley inset under the stairs. Fitted shelving, recess ceiling lighting and wood effect porcelain floor tiles.

FIRST FLOOR

LANDING

Turned staircase with double glazed window at half stair, loft access hatch and modern pendant light fitting.

BEDROOM ONE

3.96m x 2.89m (12'11" x 9'5") to front of fitted wardrobe With double glazed window to front, fitted wardrobe running the length of one wall and fitted cupboards and drawers under the window, double radiator, central light fitting.



EN-SUITE SHOWER

2.53m x 1.45m (8'3" x 4'9")

Fitted with a white three piece suite comprising low flush w.c., vanity wash basin with work surface and storage cupboards beneath, large step in shower cubicle, tiled walls with tiled floor, double glazed window, recess ceiling lighting and extractor fan.

BEDROOM TWO

3.33m x 2.97m (10'11" x 9'8")

With replacement double glazed windows to rear, double radiator beneath, fitted wardrobe above and over the bed, central light fitting.



BEDROOM THREE

3.46m x 2.3m (11'4" x 7'6")

With double glazed window to rear, radiator beneath and central pendant light fitting.

BEDROOM FOUR

3.32m x 2.45m (10'10" x 8'0")

2.51m x 1.94m (8'2" x 6'4")

Fitted with a white three piece suite comprising low flush w.c., vanity wash basin with storage cupboard beneath, panelled bath with shower and screen above, tiled walls, tiled floor. Airing cupboard housing insulated hot water tank, double glazed window, ladder effect heated towel rail, mirror fronted medicine cabinet, recess ceiling lighting and extractor fan.

TO THE OUTSIDE

Block paved and gravel driveway provides generous offroad parking for several vehicles and access to:-

DETACHED DOUBLE GARAGE

4.9m x 4.7m (16'0" x 15'5")

With manual up and over front door, light and power laid on.

GARDENS

Decorative front garden set largely to lawn with shaped and neatly maintained borders of gravel and a range of flowering bushes and shrubs along with attractive climbing ivy to the side of the front door. Hand gate to the side of the property with gravelled pathway provides space for bin store and log store.



Rear garden is set largely to lawn with timber fencing abutting the open green playing field of the local primary school. Flagged patio area complete with brick built outdoor fitted kitchen with wood fired pizza oven, solid granite worksurface, recess for undercounter drinks fridge and gas fired barbecue inset with additional lighting and power sockets, Belfast sink with water supply provides a perfect space for 'al-fresco' dining in the summer months. Storage space to the side of the property along with personnel side door onto private lane, a further flagged patio area provides excellent spot for seating and relaxation, looking westerley and enjoying taking in the sunset.

COUNCIL TAX

Band E (from internet enquiry).

GENERAL

Room measurements in these particulars are only approximations and are taken to the widest point.

None of the services fittings or equipment referred to in these particulars have been tested and we are therefore unable to comment as to their condition or suitability. Any intending purchasers should satisfy themselves through their own enquiries.


Please note: Only the fixtures and fittings specifically mentioned in these particulars are included in the sale of the property.

Photographs depict only certain parts of the property. It should not be assumed that the contents/furnishings, furniture etc photographed are included in the sale.

VIEWING

By appointment with the Chartered Surveyors Renton & Parr at their offices, Market Place, Wetherby. Telephone (01937) 582731

Details prepared November 2023



MISREPRESENTATION ACT

Renton & Parr Ltd for themselves and for the Vendors or lessors of this property whose agents they give notice that :-

- The particulars are set out as a general outline only for the guidance of intending purchasers or lessees, and do not
 constitute, nor constitute part of, an offer or contract.
- 2. All descriptions, dimensions, references to condition and necessary permission for use and occupation, and other details are given in good faith and are believed to be correct but any intending purchasers or tenants should not rely on them as statements or representations of fact but must satisfy themselves by inspection or otherwise as to the correctness of each of them
- No person in the employment of Renton & Parr Ltd has any authority to make or give any representation or warranty
 whatever in relation to this property.





Long Marston ~ Fairfax House, Angram Road, YO26 7LR

Extended and modernised by the current owners, this well-presented and tastefully decorated family home enjoys private and landscaped gardens in the popular village of Long Marston.

Conveniently located within easy commute of Wetherby and York.

- Four-bedroom detached family home
- Stunning open plan kitchen dining family room extension
- Master bedroom with fitted wardrobes and ensuite shower
- Landscaped gardens with patio seating area
- Excellent brick built outdoor kitchen ideal for BBQ and entertaining
- Off-road parking and detached double garage

£630,000 PRICE REGION FOR THE FREEHOLD











CHARTERED SURVEYORS
ESTATE AGENTS
VALUERS

01937 582731

sales@rentonandparr.co.uk rentonandparr.co.uk



Long Marston is a village almost midway between Wetherby and York and within easy commuting distance of Yorkshire centres with the A1/M1 link road close by. There is a Primary School, and Church with an excellent choice of shops and sporting facilities nearby in the Market Town of Wetherby and the City of York.

DIRECTIONS

Travelling from Wetherby along the B1224 towards York. After approximately 7 miles turn right into Angram Road opposite the Sun Inn. Fairfax House is then located on the left hand side before reaching Long Marston primary school.

THE PROPERTY

Extended to the rear with a stunning open plan family kitchen diner along with outdoor pizza oven and BBQ makes this an ideal property for both indoor and outdoor entertaining.



Benefitting from oil fired central heating and double glazed windows and doors, the accommodation in further detail giving approximate room sizes comprises:-

GROUND FLOOR

ENTRANCE HALLWAY

Entering through double glazed front door into entrance hallway with turned staircase to first floor with two handy storage cupboards, cloaks store, double radiator to side, two pendant light fittings and ceiling cornice. Attractive natural stone tiling extending from hallway through into open plan kitchen diner, decorative dado rail with timber panelling beneath.

DOWNSTAIRS W.C.

Fitted with modern white suite comprising low flush w..c., pedestal wash basin, double glazed window, double radiator, part tiled walls with tiled floor, central light

fitting. Storage cupboard housing Grant oil fired central heating boiler, storage shelving above.

LIVING ROOM

6m x 3.4m (19'8" x 11'1")

With replacement double glazed window overlooking front garden, double radiator, feature fireplace with polished stone hearth and surround, timber mantle piece with AGA cast iron fire inset. Two pendant light fittings and decorative ceiling cornice.



STUDY

3.45m x 1.28m (11'3" x 4'2")

A useful home office space with double glazed window to side, single radiator, attractive panelling to walls, wood effect porcelain tiled flooring, central pendant light fitting.

OPEN PLAN LIVING KITCHEN/DINER

6.9m x 6.9m (22'7" x 22'7") max overall A simply stunning bright and airy entertaining space, separated to:-

KITCHEN AREA

6.44m x 3.22m (21'1" x 10'6")



Fitted with a modern Shaker style kitchen comprising wall and base units, cupboards and drawers, solid granite work surfaces with matching up-stands and central island unit with work surface overhang to create bar stool seating. Integrated appliances include Neff double oven, Neff induction hob with extractor hood above, undercounter dishwasher, integrated fridge and integrated freezer, inset Franke stainless steel sink unit with Quooker instant hot water tap above. Pendant light fitting above island unit, further recess ceiling lighting and attractive lantern window. Beautiful aluminium framed patio door overlooking rear garden, ceiling cornice.

FAMILY AREA

6.9m x 3.46m (22'7" x 11'4") max

An excellent family living space with in-built T.V. stand and media surround with shelving either side. Aluminium framed patio doors onto rear garden, additional double glazed lantern roof light, recess ceiling lighting and decorative ceiling cornice.



UTILITY

A bespoke utility area with space and plumbing for automatic washing machine and tumble dryer, both cleverley inset under the stairs. Fitted shelving, recess ceiling lighting and wood effect porcelain floor tiles.

FIRST FLOOR

LANDING

Turned staircase with double glazed window at half stair, loft access hatch and modern pendant light fitting.

BEDROOM ONE

3.96m x 2.89m (12'11" x 9'5") to front of fitted wardrobe With double glazed window to front, fitted wardrobe running the length of one wall and fitted cupboards and drawers under the window, double radiator, central light fitting.



EN-SUITE SHOWER

2.53m x 1.45m (8'3" x 4'9")

Fitted with a white three piece suite comprising low flush w.c., vanity wash basin with work surface and storage cupboards beneath, large step in shower cubicle, tiled walls with tiled floor, double glazed window, recess ceiling lighting and extractor fan.

BEDROOM TWO

3.33m x 2.97m (10'11" x 9'8")

With replacement double glazed windows to rear, double radiator beneath, fitted wardrobe above and over the bed, central light fitting.



BEDROOM THREE

3.46m x 2.3m (11'4" x 7'6")

With double glazed window to rear, radiator beneath and central pendant light fitting.

BEDROOM FOUR

3.32m x 2.45m (10'10" x 8'0")

2.51m x 1.94m (8'2" x 6'4")

Fitted with a white three piece suite comprising low flush w.c., vanity wash basin with storage cupboard beneath, panelled bath with shower and screen above, tiled walls, tiled floor. Airing cupboard housing insulated hot water tank, double glazed window, ladder effect heated towel rail, mirror fronted medicine cabinet, recess ceiling lighting and extractor fan.

TO THE OUTSIDE

Block paved and gravel driveway provides generous offroad parking for several vehicles and access to:-

DETACHED DOUBLE GARAGE

4.9m x 4.7m (16'0" x 15'5")

With manual up and over front door, light and power laid on.

GARDENS

Decorative front garden set largely to lawn with shaped and neatly maintained borders of gravel and a range of flowering bushes and shrubs along with attractive climbing ivy to the side of the front door. Hand gate to the side of the property with gravelled pathway provides space for bin store and log store.



Rear garden is set largely to lawn with timber fencing abutting the open green playing field of the local primary school. Flagged patio area complete with brick built outdoor fitted kitchen with wood fired pizza oven, solid granite worksurface, recess for undercounter drinks fridge and gas fired barbecue inset with additional lighting and power sockets, Belfast sink with water supply provides a perfect space for 'al-fresco' dining in the summer months. Storage space to the side of the property along with personnel side door onto private lane, a further flagged patio area provides excellent spot for seating and relaxation, looking westerley and enjoying taking in the sunset.

COUNCIL TAX

Band E (from internet enquiry).

GENERAL

Room measurements in these particulars are only approximations and are taken to the widest point.

None of the services fittings or equipment referred to in these particulars have been tested and we are therefore unable to comment as to their condition or suitability. Any intending purchasers should satisfy themselves through their own enquiries.


Please note: Only the fixtures and fittings specifically mentioned in these particulars are included in the sale of the property.

Photographs depict only certain parts of the property. It should not be assumed that the contents/furnishings, furniture etc photographed are included in the sale.

VIEWING

By appointment with the Chartered Surveyors Renton & Parr at their offices, Market Place, Wetherby. Telephone (01937) 582731

Details prepared November 2023



MISREPRESENTATION ACT

Renton & Parr Ltd for themselves and for the Vendors or lessors of this property whose agents they give notice that :-

- The particulars are set out as a general outline only for the guidance of intending purchasers or lessees, and do not
 constitute, nor constitute part of, an offer or contract.
- 2. All descriptions, dimensions, references to condition and necessary permission for use and occupation, and other details are given in good faith and are believed to be correct but any intending purchasers or tenants should not rely on them as statements or representations of fact but must satisfy themselves by inspection or otherwise as to the correctness of each of them
- No person in the employment of Renton & Parr Ltd has any authority to make or give any representation or warranty
 whatever in relation to this property.





Long Marston ~ Fairfax House, Angram Road, YO26 7LR

Extended and modernised by the current owners, this well-presented and tastefully decorated family home enjoys private and landscaped gardens in the popular village of Long Marston.

Conveniently located within easy commute of Wetherby and York.

- Four-bedroom detached family home
- Stunning open plan kitchen dining family room extension
- Master bedroom with fitted wardrobes and ensuite shower
- Landscaped gardens with patio seating area
- Excellent brick built outdoor kitchen ideal for BBQ and entertaining
- Off-road parking and detached double garage

£630,000 PRICE REGION FOR THE FREEHOLD











CHARTERED SURVEYORS
ESTATE AGENTS
VALUERS

01937 582731

sales@rentonandparr.co.uk rentonandparr.co.uk



Long Marston is a village almost midway between Wetherby and York and within easy commuting distance of Yorkshire centres with the A1/M1 link road close by. There is a Primary School, and Church with an excellent choice of shops and sporting facilities nearby in the Market Town of Wetherby and the City of York.

DIRECTIONS

Travelling from Wetherby along the B1224 towards York. After approximately 7 miles turn right into Angram Road opposite the Sun Inn. Fairfax House is then located on the left hand side before reaching Long Marston primary school.

THE PROPERTY

Extended to the rear with a stunning open plan family kitchen diner along with outdoor pizza oven and BBQ makes this an ideal property for both indoor and outdoor entertaining.



Benefitting from oil fired central heating and double glazed windows and doors, the accommodation in further detail giving approximate room sizes comprises:-

GROUND FLOOR

ENTRANCE HALLWAY

Entering through double glazed front door into entrance hallway with turned staircase to first floor with two handy storage cupboards, cloaks store, double radiator to side, two pendant light fittings and ceiling cornice. Attractive natural stone tiling extending from hallway through into open plan kitchen diner, decorative dado rail with timber panelling beneath.

DOWNSTAIRS W.C.

Fitted with modern white suite comprising low flush w..c., pedestal wash basin, double glazed window, double radiator, part tiled walls with tiled floor, central light

fitting. Storage cupboard housing Grant oil fired central heating boiler, storage shelving above.

LIVING ROOM

6m x 3.4m (19'8" x 11'1")

With replacement double glazed window overlooking front garden, double radiator, feature fireplace with polished stone hearth and surround, timber mantle piece with AGA cast iron fire inset. Two pendant light fittings and decorative ceiling cornice.



STUDY

3.45m x 1.28m (11'3" x 4'2")

A useful home office space with double glazed window to side, single radiator, attractive panelling to walls, wood effect porcelain tiled flooring, central pendant light fitting.

OPEN PLAN LIVING KITCHEN/DINER

6.9m x 6.9m (22'7" x 22'7") max overall A simply stunning bright and airy entertaining space, separated to:-

KITCHEN AREA

6.44m x 3.22m (21'1" x 10'6")



Fitted with a modern Shaker style kitchen comprising wall and base units, cupboards and drawers, solid granite work surfaces with matching up-stands and central island unit with work surface overhang to create bar stool seating. Integrated appliances include Neff double oven, Neff induction hob with extractor hood above, undercounter dishwasher, integrated fridge and integrated freezer, inset Franke stainless steel sink unit with Quooker instant hot water tap above. Pendant light fitting above island unit, further recess ceiling lighting and attractive lantern window. Beautiful aluminium framed patio door overlooking rear garden, ceiling cornice.

FAMILY AREA

6.9m x 3.46m (22'7" x 11'4") max

An excellent family living space with in-built T.V. stand and media surround with shelving either side. Aluminium framed patio doors onto rear garden, additional double glazed lantern roof light, recess ceiling lighting and decorative ceiling cornice.



UTILITY

A bespoke utility area with space and plumbing for automatic washing machine and tumble dryer, both cleverley inset under the stairs. Fitted shelving, recess ceiling lighting and wood effect porcelain floor tiles.

FIRST FLOOR

LANDING

Turned staircase with double glazed window at half stair, loft access hatch and modern pendant light fitting.

BEDROOM ONE

3.96m x 2.89m (12'11" x 9'5") to front of fitted wardrobe With double glazed window to front, fitted wardrobe running the length of one wall and fitted cupboards and drawers under the window, double radiator, central light fitting.



EN-SUITE SHOWER

2.53m x 1.45m (8'3" x 4'9")

Fitted with a white three piece suite comprising low flush w.c., vanity wash basin with work surface and storage cupboards beneath, large step in shower cubicle, tiled walls with tiled floor, double glazed window, recess ceiling lighting and extractor fan.

BEDROOM TWO

3.33m x 2.97m (10'11" x 9'8")

With replacement double glazed windows to rear, double radiator beneath, fitted wardrobe above and over the bed, central light fitting.



BEDROOM THREE

3.46m x 2.3m (11'4" x 7'6")

With double glazed window to rear, radiator beneath and central pendant light fitting.

BEDROOM FOUR

3.32m x 2.45m (10'10" x 8'0")

2.51m x 1.94m (8'2" x 6'4")

Fitted with a white three piece suite comprising low flush w.c., vanity wash basin with storage cupboard beneath, panelled bath with shower and screen above, tiled walls, tiled floor. Airing cupboard housing insulated hot water tank, double glazed window, ladder effect heated towel rail, mirror fronted medicine cabinet, recess ceiling lighting and extractor fan.

TO THE OUTSIDE

Block paved and gravel driveway provides generous offroad parking for several vehicles and access to:-

DETACHED DOUBLE GARAGE

4.9m x 4.7m (16'0" x 15'5")

With manual up and over front door, light and power laid on.

GARDENS

Decorative front garden set largely to lawn with shaped and neatly maintained borders of gravel and a range of flowering bushes and shrubs along with attractive climbing ivy to the side of the front door. Hand gate to the side of the property with gravelled pathway provides space for bin store and log store.



Rear garden is set largely to lawn with timber fencing abutting the open green playing field of the local primary school. Flagged patio area complete with brick built outdoor fitted kitchen with wood fired pizza oven, solid granite worksurface, recess for undercounter drinks fridge and gas fired barbecue inset with additional lighting and power sockets, Belfast sink with water supply provides a perfect space for 'al-fresco' dining in the summer months. Storage space to the side of the property along with personnel side door onto private lane, a further flagged patio area provides excellent spot for seating and relaxation, looking westerley and enjoying taking in the sunset.

COUNCIL TAX

Band E (from internet enquiry).

GENERAL

Room measurements in these particulars are only approximations and are taken to the widest point.

None of the services fittings or equipment referred to in these particulars have been tested and we are therefore unable to comment as to their condition or suitability. Any intending purchasers should satisfy themselves through their own enquiries.


Please note: Only the fixtures and fittings specifically mentioned in these particulars are included in the sale of the property.

Photographs depict only certain parts of the property. It should not be assumed that the contents/furnishings, furniture etc photographed are included in the sale.

VIEWING

By appointment with the Chartered Surveyors Renton & Parr at their offices, Market Place, Wetherby. Telephone (01937) 582731

Details prepared November 2023



MISREPRESENTATION ACT

Renton & Parr Ltd for themselves and for the Vendors or lessors of this property whose agents they give notice that :-

- The particulars are set out as a general outline only for the guidance of intending purchasers or lessees, and do not
 constitute, nor constitute part of, an offer or contract.
- 2. All descriptions, dimensions, references to condition and necessary permission for use and occupation, and other details are given in good faith and are believed to be correct but any intending purchasers or tenants should not rely on them as statements or representations of fact but must satisfy themselves by inspection or otherwise as to the correctness of each of them
- No person in the employment of Renton & Parr Ltd has any authority to make or give any representation or warranty
 whatever in relation to this property.





Long Marston ~ Fairfax House, Angram Road, YO26 7LR

Extended and modernised by the current owners, this well-presented and tastefully decorated family home enjoys private and landscaped gardens in the popular village of Long Marston.

Conveniently located within easy commute of Wetherby and York.

- Four-bedroom detached family home
- Stunning open plan kitchen dining family room extension
- Master bedroom with fitted wardrobes and ensuite shower
- Landscaped gardens with patio seating area
- Excellent brick built outdoor kitchen ideal for BBQ and entertaining
- Off-road parking and detached double garage

£630,000 PRICE REGION FOR THE FREEHOLD











CHARTERED SURVEYORS
ESTATE AGENTS
VALUERS

01937 582731

sales@rentonandparr.co.uk rentonandparr.co.uk



Long Marston is a village almost midway between Wetherby and York and within easy commuting distance of Yorkshire centres with the A1/M1 link road close by. There is a Primary School, and Church with an excellent choice of shops and sporting facilities nearby in the Market Town of Wetherby and the City of York.

DIRECTIONS

Travelling from Wetherby along the B1224 towards York. After approximately 7 miles turn right into Angram Road opposite the Sun Inn. Fairfax House is then located on the left hand side before reaching Long Marston primary school.

THE PROPERTY

Extended to the rear with a stunning open plan family kitchen diner along with outdoor pizza oven and BBQ makes this an ideal property for both indoor and outdoor entertaining.



Benefitting from oil fired central heating and double glazed windows and doors, the accommodation in further detail giving approximate room sizes comprises:-

GROUND FLOOR

ENTRANCE HALLWAY

Entering through double glazed front door into entrance hallway with turned staircase to first floor with two handy storage cupboards, cloaks store, double radiator to side, two pendant light fittings and ceiling cornice. Attractive natural stone tiling extending from hallway through into open plan kitchen diner, decorative dado rail with timber panelling beneath.

DOWNSTAIRS W.C.

Fitted with modern white suite comprising low flush w..c., pedestal wash basin, double glazed window, double radiator, part tiled walls with tiled floor, central light

fitting. Storage cupboard housing Grant oil fired central heating boiler, storage shelving above.

LIVING ROOM

6m x 3.4m (19'8" x 11'1")

With replacement double glazed window overlooking front garden, double radiator, feature fireplace with polished stone hearth and surround, timber mantle piece with AGA cast iron fire inset. Two pendant light fittings and decorative ceiling cornice.



STUDY

3.45m x 1.28m (11'3" x 4'2")

A useful home office space with double glazed window to side, single radiator, attractive panelling to walls, wood effect porcelain tiled flooring, central pendant light fitting.

OPEN PLAN LIVING KITCHEN/DINER

6.9m x 6.9m (22'7" x 22'7") max overall A simply stunning bright and airy entertaining space, separated to:-

KITCHEN AREA

6.44m x 3.22m (21'1" x 10'6")



Fitted with a modern Shaker style kitchen comprising wall and base units, cupboards and drawers, solid granite work surfaces with matching up-stands and central island unit with work surface overhang to create bar stool seating. Integrated appliances include Neff double oven, Neff induction hob with extractor hood above, undercounter dishwasher, integrated fridge and integrated freezer, inset Franke stainless steel sink unit with Quooker instant hot water tap above. Pendant light fitting above island unit, further recess ceiling lighting and attractive lantern window. Beautiful aluminium framed patio door overlooking rear garden, ceiling cornice.

FAMILY AREA

6.9m x 3.46m (22'7" x 11'4") max

An excellent family living space with in-built T.V. stand and media surround with shelving either side. Aluminium framed patio doors onto rear garden, additional double glazed lantern roof light, recess ceiling lighting and decorative ceiling cornice.



UTILITY

A bespoke utility area with space and plumbing for automatic washing machine and tumble dryer, both cleverley inset under the stairs. Fitted shelving, recess ceiling lighting and wood effect porcelain floor tiles.

FIRST FLOOR

LANDING

Turned staircase with double glazed window at half stair, loft access hatch and modern pendant light fitting.

BEDROOM ONE

3.96m x 2.89m (12'11" x 9'5") to front of fitted wardrobe With double glazed window to front, fitted wardrobe running the length of one wall and fitted cupboards and drawers under the window, double radiator, central light fitting.



EN-SUITE SHOWER

2.53m x 1.45m (8'3" x 4'9")

Fitted with a white three piece suite comprising low flush w.c., vanity wash basin with work surface and storage cupboards beneath, large step in shower cubicle, tiled walls with tiled floor, double glazed window, recess ceiling lighting and extractor fan.

BEDROOM TWO

3.33m x 2.97m (10'11" x 9'8")

With replacement double glazed windows to rear, double radiator beneath, fitted wardrobe above and over the bed, central light fitting.



BEDROOM THREE

3.46m x 2.3m (11'4" x 7'6")

With double glazed window to rear, radiator beneath and central pendant light fitting.

BEDROOM FOUR

3.32m x 2.45m (10'10" x 8'0")

2.51m x 1.94m (8'2" x 6'4")

Fitted with a white three piece suite comprising low flush w.c., vanity wash basin with storage cupboard beneath, panelled bath with shower and screen above, tiled walls, tiled floor. Airing cupboard housing insulated hot water tank, double glazed window, ladder effect heated towel rail, mirror fronted medicine cabinet, recess ceiling lighting and extractor fan.

TO THE OUTSIDE

Block paved and gravel driveway provides generous offroad parking for several vehicles and access to:-

DETACHED DOUBLE GARAGE

4.9m x 4.7m (16'0" x 15'5")

With manual up and over front door, light and power laid on.

GARDENS

Decorative front garden set largely to lawn with shaped and neatly maintained borders of gravel and a range of flowering bushes and shrubs along with attractive climbing ivy to the side of the front door. Hand gate to the side of the property with gravelled pathway provides space for bin store and log store.



Rear garden is set largely to lawn with timber fencing abutting the open green playing field of the local primary school. Flagged patio area complete with brick built outdoor fitted kitchen with wood fired pizza oven, solid granite worksurface, recess for undercounter drinks fridge and gas fired barbecue inset with additional lighting and power sockets, Belfast sink with water supply provides a perfect space for 'al-fresco' dining in the summer months. Storage space to the side of the property along with personnel side door onto private lane, a further flagged patio area provides excellent spot for seating and relaxation, looking westerley and enjoying taking in the sunset.

COUNCIL TAX

Band E (from internet enquiry).

GENERAL

Room measurements in these particulars are only approximations and are taken to the widest point.

None of the services fittings or equipment referred to in these particulars have been tested and we are therefore unable to comment as to their condition or suitability. Any intending purchasers should satisfy themselves through their own enquiries.


Please note: Only the fixtures and fittings specifically mentioned in these particulars are included in the sale of the property.

Photographs depict only certain parts of the property. It should not be assumed that the contents/furnishings, furniture etc photographed are included in the sale.

VIEWING

By appointment with the Chartered Surveyors Renton & Parr at their offices, Market Place, Wetherby. Telephone (01937) 582731

Details prepared November 2023



MISREPRESENTATION ACT

Renton & Parr Ltd for themselves and for the Vendors or lessors of this property whose agents they give notice that :-

- The particulars are set out as a general outline only for the guidance of intending purchasers or lessees, and do not
 constitute, nor constitute part of, an offer or contract.
- 2. All descriptions, dimensions, references to condition and necessary permission for use and occupation, and other details are given in good faith and are believed to be correct but any intending purchasers or tenants should not rely on them as statements or representations of fact but must satisfy themselves by inspection or otherwise as to the correctness of each of them
- No person in the employment of Renton & Parr Ltd has any authority to make or give any representation or warranty
 whatever in relation to this property.





Long Marston ~ Fairfax House, Angram Road, YO26 7LR

Extended and modernised by the current owners, this well-presented and tastefully decorated family home enjoys private and landscaped gardens in the popular village of Long Marston.

Conveniently located within easy commute of Wetherby and York.

- Four-bedroom detached family home
- Stunning open plan kitchen dining family room extension
- Master bedroom with fitted wardrobes and ensuite shower
- Landscaped gardens with patio seating area
- Excellent brick built outdoor kitchen ideal for BBQ and entertaining
- Off-road parking and detached double garage

£630,000 PRICE REGION FOR THE FREEHOLD











CHARTERED SURVEYORS
ESTATE AGENTS
VALUERS

01937 582731

sales@rentonandparr.co.uk rentonandparr.co.uk



Long Marston is a village almost midway between Wetherby and York and within easy commuting distance of Yorkshire centres with the A1/M1 link road close by. There is a Primary School, and Church with an excellent choice of shops and sporting facilities nearby in the Market Town of Wetherby and the City of York.

DIRECTIONS

Travelling from Wetherby along the B1224 towards York. After approximately 7 miles turn right into Angram Road opposite the Sun Inn. Fairfax House is then located on the left hand side before reaching Long Marston primary school.

THE PROPERTY

Extended to the rear with a stunning open plan family kitchen diner along with outdoor pizza oven and BBQ makes this an ideal property for both indoor and outdoor entertaining.



Benefitting from oil fired central heating and double glazed windows and doors, the accommodation in further detail giving approximate room sizes comprises:-

GROUND FLOOR

ENTRANCE HALLWAY

Entering through double glazed front door into entrance hallway with turned staircase to first floor with two handy storage cupboards, cloaks store, double radiator to side, two pendant light fittings and ceiling cornice. Attractive natural stone tiling extending from hallway through into open plan kitchen diner, decorative dado rail with timber panelling beneath.

DOWNSTAIRS W.C.

Fitted with modern white suite comprising low flush w..c., pedestal wash basin, double glazed window, double radiator, part tiled walls with tiled floor, central light

fitting. Storage cupboard housing Grant oil fired central heating boiler, storage shelving above.

LIVING ROOM

6m x 3.4m (19'8" x 11'1")

With replacement double glazed window overlooking front garden, double radiator, feature fireplace with polished stone hearth and surround, timber mantle piece with AGA cast iron fire inset. Two pendant light fittings and decorative ceiling cornice.



STUDY

3.45m x 1.28m (11'3" x 4'2")

A useful home office space with double glazed window to side, single radiator, attractive panelling to walls, wood effect porcelain tiled flooring, central pendant light fitting.

OPEN PLAN LIVING KITCHEN/DINER

6.9m x 6.9m (22'7" x 22'7") max overall A simply stunning bright and airy entertaining space, separated to:-

KITCHEN AREA

6.44m x 3.22m (21'1" x 10'6")



Fitted with a modern Shaker style kitchen comprising wall and base units, cupboards and drawers, solid granite work surfaces with matching up-stands and central island unit with work surface overhang to create bar stool seating. Integrated appliances include Neff double oven, Neff induction hob with extractor hood above, undercounter dishwasher, integrated fridge and integrated freezer, inset Franke stainless steel sink unit with Quooker instant hot water tap above. Pendant light fitting above island unit, further recess ceiling lighting and attractive lantern window. Beautiful aluminium framed patio door overlooking rear garden, ceiling cornice.

FAMILY AREA

6.9m x 3.46m (22'7" x 11'4") max

An excellent family living space with in-built T.V. stand and media surround with shelving either side. Aluminium framed patio doors onto rear garden, additional double glazed lantern roof light, recess ceiling lighting and decorative ceiling cornice.



UTILITY

A bespoke utility area with space and plumbing for automatic washing machine and tumble dryer, both cleverley inset under the stairs. Fitted shelving, recess ceiling lighting and wood effect porcelain floor tiles.

FIRST FLOOR

LANDING

Turned staircase with double glazed window at half stair, loft access hatch and modern pendant light fitting.

BEDROOM ONE

3.96m x 2.89m (12'11" x 9'5") to front of fitted wardrobe With double glazed window to front, fitted wardrobe running the length of one wall and fitted cupboards and drawers under the window, double radiator, central light fitting.



EN-SUITE SHOWER

2.53m x 1.45m (8'3" x 4'9")

Fitted with a white three piece suite comprising low flush w.c., vanity wash basin with work surface and storage cupboards beneath, large step in shower cubicle, tiled walls with tiled floor, double glazed window, recess ceiling lighting and extractor fan.

BEDROOM TWO

3.33m x 2.97m (10'11" x 9'8")

With replacement double glazed windows to rear, double radiator beneath, fitted wardrobe above and over the bed, central light fitting.



BEDROOM THREE

3.46m x 2.3m (11'4" x 7'6")

With double glazed window to rear, radiator beneath and central pendant light fitting.

BEDROOM FOUR

3.32m x 2.45m (10'10" x 8'0")

2.51m x 1.94m (8'2" x 6'4")

Fitted with a white three piece suite comprising low flush w.c., vanity wash basin with storage cupboard beneath, panelled bath with shower and screen above, tiled walls, tiled floor. Airing cupboard housing insulated hot water tank, double glazed window, ladder effect heated towel rail, mirror fronted medicine cabinet, recess ceiling lighting and extractor fan.

TO THE OUTSIDE

Block paved and gravel driveway provides generous offroad parking for several vehicles and access to:-

DETACHED DOUBLE GARAGE

4.9m x 4.7m (16'0" x 15'5")

With manual up and over front door, light and power laid on.

GARDENS

Decorative front garden set largely to lawn with shaped and neatly maintained borders of gravel and a range of flowering bushes and shrubs along with attractive climbing ivy to the side of the front door. Hand gate to the side of the property with gravelled pathway provides space for bin store and log store.



Rear garden is set largely to lawn with timber fencing abutting the open green playing field of the local primary school. Flagged patio area complete with brick built outdoor fitted kitchen with wood fired pizza oven, solid granite worksurface, recess for undercounter drinks fridge and gas fired barbecue inset with additional lighting and power sockets, Belfast sink with water supply provides a perfect space for 'al-fresco' dining in the summer months. Storage space to the side of the property along with personnel side door onto private lane, a further flagged patio area provides excellent spot for seating and relaxation, looking westerley and enjoying taking in the sunset.

COUNCIL TAX

Band E (from internet enquiry).

GENERAL

Room measurements in these particulars are only approximations and are taken to the widest point.

None of the services fittings or equipment referred to in these particulars have been tested and we are therefore unable to comment as to their condition or suitability. Any intending purchasers should satisfy themselves through their own enquiries.


Please note: Only the fixtures and fittings specifically mentioned in these particulars are included in the sale of the property.

Photographs depict only certain parts of the property. It should not be assumed that the contents/furnishings, furniture etc photographed are included in the sale.

VIEWING

By appointment with the Chartered Surveyors Renton & Parr at their offices, Market Place, Wetherby. Telephone (01937) 582731

Details prepared November 2023



MISREPRESENTATION ACT

Renton & Parr Ltd for themselves and for the Vendors or lessors of this property whose agents they give notice that :-

- The particulars are set out as a general outline only for the guidance of intending purchasers or lessees, and do not
 constitute, nor constitute part of, an offer or contract.
- 2. All descriptions, dimensions, references to condition and necessary permission for use and occupation, and other details are given in good faith and are believed to be correct but any intending purchasers or tenants should not rely on them as statements or representations of fact but must satisfy themselves by inspection or otherwise as to the correctness of each of them
- No person in the employment of Renton & Parr Ltd has any authority to make or give any representation or warranty
 whatever in relation to this property.





Long Marston ~ Fairfax House, Angram Road, YO26 7LR

Extended and modernised by the current owners, this well-presented and tastefully decorated family home enjoys private and landscaped gardens in the popular village of Long Marston.

Conveniently located within easy commute of Wetherby and York.

- Four-bedroom detached family home
- Stunning open plan kitchen dining family room extension
- Master bedroom with fitted wardrobes and ensuite shower
- Landscaped gardens with patio seating area
- Excellent brick built outdoor kitchen ideal for BBQ and entertaining
- Off-road parking and detached double garage

£630,000 PRICE REGION FOR THE FREEHOLD











CHARTERED SURVEYORS
ESTATE AGENTS
VALUERS

01937 582731

sales@rentonandparr.co.uk rentonandparr.co.uk



Long Marston is a village almost midway between Wetherby and York and within easy commuting distance of Yorkshire centres with the A1/M1 link road close by. There is a Primary School, and Church with an excellent choice of shops and sporting facilities nearby in the Market Town of Wetherby and the City of York.

DIRECTIONS

Travelling from Wetherby along the B1224 towards York. After approximately 7 miles turn right into Angram Road opposite the Sun Inn. Fairfax House is then located on the left hand side before reaching Long Marston primary school.

THE PROPERTY

Extended to the rear with a stunning open plan family kitchen diner along with outdoor pizza oven and BBQ makes this an ideal property for both indoor and outdoor entertaining.



Benefitting from oil fired central heating and double glazed windows and doors, the accommodation in further detail giving approximate room sizes comprises:-

GROUND FLOOR

ENTRANCE HALLWAY

Entering through double glazed front door into entrance hallway with turned staircase to first floor with two handy storage cupboards, cloaks store, double radiator to side, two pendant light fittings and ceiling cornice. Attractive natural stone tiling extending from hallway through into open plan kitchen diner, decorative dado rail with timber panelling beneath.

DOWNSTAIRS W.C.

Fitted with modern white suite comprising low flush w..c., pedestal wash basin, double glazed window, double radiator, part tiled walls with tiled floor, central light

fitting. Storage cupboard housing Grant oil fired central heating boiler, storage shelving above.

LIVING ROOM

6m x 3.4m (19'8" x 11'1")

With replacement double glazed window overlooking front garden, double radiator, feature fireplace with polished stone hearth and surround, timber mantle piece with AGA cast iron fire inset. Two pendant light fittings and decorative ceiling cornice.



STUDY

3.45m x 1.28m (11'3" x 4'2")

A useful home office space with double glazed window to side, single radiator, attractive panelling to walls, wood effect porcelain tiled flooring, central pendant light fitting.

OPEN PLAN LIVING KITCHEN/DINER

6.9m x 6.9m (22'7" x 22'7") max overall A simply stunning bright and airy entertaining space, separated to:-

KITCHEN AREA

6.44m x 3.22m (21'1" x 10'6")



Fitted with a modern Shaker style kitchen comprising wall and base units, cupboards and drawers, solid granite work surfaces with matching up-stands and central island unit with work surface overhang to create bar stool seating. Integrated appliances include Neff double oven, Neff induction hob with extractor hood above, undercounter dishwasher, integrated fridge and integrated freezer, inset Franke stainless steel sink unit with Quooker instant hot water tap above. Pendant light fitting above island unit, further recess ceiling lighting and attractive lantern window. Beautiful aluminium framed patio door overlooking rear garden, ceiling cornice.

FAMILY AREA

6.9m x 3.46m (22'7" x 11'4") max

An excellent family living space with in-built T.V. stand and media surround with shelving either side. Aluminium framed patio doors onto rear garden, additional double glazed lantern roof light, recess ceiling lighting and decorative ceiling cornice.



UTILITY

A bespoke utility area with space and plumbing for automatic washing machine and tumble dryer, both cleverley inset under the stairs. Fitted shelving, recess ceiling lighting and wood effect porcelain floor tiles.

FIRST FLOOR

LANDING

Turned staircase with double glazed window at half stair, loft access hatch and modern pendant light fitting.

BEDROOM ONE

3.96m x 2.89m (12'11" x 9'5") to front of fitted wardrobe With double glazed window to front, fitted wardrobe running the length of one wall and fitted cupboards and drawers under the window, double radiator, central light fitting.



EN-SUITE SHOWER

2.53m x 1.45m (8'3" x 4'9")

Fitted with a white three piece suite comprising low flush w.c., vanity wash basin with work surface and storage cupboards beneath, large step in shower cubicle, tiled walls with tiled floor, double glazed window, recess ceiling lighting and extractor fan.

BEDROOM TWO

3.33m x 2.97m (10'11" x 9'8")

With replacement double glazed windows to rear, double radiator beneath, fitted wardrobe above and over the bed, central light fitting.



BEDROOM THREE

3.46m x 2.3m (11'4" x 7'6")

With double glazed window to rear, radiator beneath and central pendant light fitting.

BEDROOM FOUR

3.32m x 2.45m (10'10" x 8'0")

2.51m x 1.94m (8'2" x 6'4")

Fitted with a white three piece suite comprising low flush w.c., vanity wash basin with storage cupboard beneath, panelled bath with shower and screen above, tiled walls, tiled floor. Airing cupboard housing insulated hot water tank, double glazed window, ladder effect heated towel rail, mirror fronted medicine cabinet, recess ceiling lighting and extractor fan.

TO THE OUTSIDE

Block paved and gravel driveway provides generous offroad parking for several vehicles and access to:-

DETACHED DOUBLE GARAGE

4.9m x 4.7m (16'0" x 15'5")

With manual up and over front door, light and power laid on.

GARDENS

Decorative front garden set largely to lawn with shaped and neatly maintained borders of gravel and a range of flowering bushes and shrubs along with attractive climbing ivy to the side of the front door. Hand gate to the side of the property with gravelled pathway provides space for bin store and log store.



Rear garden is set largely to lawn with timber fencing abutting the open green playing field of the local primary school. Flagged patio area complete with brick built outdoor fitted kitchen with wood fired pizza oven, solid granite worksurface, recess for undercounter drinks fridge and gas fired barbecue inset with additional lighting and power sockets, Belfast sink with water supply provides a perfect space for 'al-fresco' dining in the summer months. Storage space to the side of the property along with personnel side door onto private lane, a further flagged patio area provides excellent spot for seating and relaxation, looking westerley and enjoying taking in the sunset.

COUNCIL TAX

Band E (from internet enquiry).

GENERAL

Room measurements in these particulars are only approximations and are taken to the widest point.

None of the services fittings or equipment referred to in these particulars have been tested and we are therefore unable to comment as to their condition or suitability. Any intending purchasers should satisfy themselves through their own enquiries.


Please note: Only the fixtures and fittings specifically mentioned in these particulars are included in the sale of the property.

Photographs depict only certain parts of the property. It should not be assumed that the contents/furnishings, furniture etc photographed are included in the sale.

VIEWING

By appointment with the Chartered Surveyors Renton & Parr at their offices, Market Place, Wetherby. Telephone (01937) 582731

Details prepared November 2023



MISREPRESENTATION ACT

Renton & Parr Ltd for themselves and for the Vendors or lessors of this property whose agents they give notice that :-

- The particulars are set out as a general outline only for the guidance of intending purchasers or lessees, and do not
 constitute, nor constitute part of, an offer or contract.
- 2. All descriptions, dimensions, references to condition and necessary permission for use and occupation, and other details are given in good faith and are believed to be correct but any intending purchasers or tenants should not rely on them as statements or representations of fact but must satisfy themselves by inspection or otherwise as to the correctness of each of them
- No person in the employment of Renton & Parr Ltd has any authority to make or give any representation or warranty
 whatever in relation to this property.





Long Marston ~ Fairfax House, Angram Road, YO26 7LR

Extended and modernised by the current owners, this well-presented and tastefully decorated family home enjoys private and landscaped gardens in the popular village of Long Marston. Conveniently located within easy commute of Wetherby and York.

- Four-bedroom detached family home
- Stunning open plan kitchen dining family room extension
- Master bedroom with fitted wardrobes and ensuite shower
- Landscaped gardens with patio seating area
- Excellent brick built outdoor kitchen ideal for BBQ and entertaining
- Off-road parking and detached double garage

£630,000 PRICE REGION FOR THE FREEHOLD











CHARTERED SURVEYORS
ESTATE AGENTS
VALUERS

01937 582731

sales@rentonandparr.co.uk rentonandparr.co.uk



Long Marston is a village almost midway between Wetherby and York and within easy commuting distance of Yorkshire centres with the A1/M1 link road close by. There is a Primary School, and Church with an excellent choice of shops and sporting facilities nearby in the Market Town of Wetherby and the City of York.

DIRECTIONS

Travelling from Wetherby along the B1224 towards York. After approximately 7 miles turn right into Angram Road opposite the Sun Inn. Fairfax House is then located on the left hand side before reaching Long Marston primary school.

THE PROPERTY

Extended to the rear with a stunning open plan family kitchen diner along with outdoor pizza oven and BBQ makes this an ideal property for both indoor and outdoor entertaining.



Benefitting from oil fired central heating and double glazed windows and doors, the accommodation in further detail giving approximate room sizes comprises:-

GROUND FLOOR

ENTRANCE HALLWAY

Entering through double glazed front door into entrance hallway with turned staircase to first floor with two handy storage cupboards, cloaks store, double radiator to side, two pendant light fittings and ceiling cornice. Attractive natural stone tiling extending from hallway through into open plan kitchen diner, decorative dado rail with timber panelling beneath.

DOWNSTAIRS W.C.

Fitted with modern white suite comprising low flush w..c., pedestal wash basin, double glazed window, double radiator, part tiled walls with tiled floor, central light

fitting. Storage cupboard housing Grant oil fired central heating boiler, storage shelving above.

LIVING ROOM

6m x 3.4m (19'8" x 11'1")

With replacement double glazed window overlooking front garden, double radiator, feature fireplace with polished stone hearth and surround, timber mantle piece with AGA cast iron fire inset. Two pendant light fittings and decorative ceiling cornice.



STUDY

3.45m x 1.28m (11'3" x 4'2")

A useful home office space with double glazed window to side, single radiator, attractive panelling to walls, wood effect porcelain tiled flooring, central pendant light fitting.

OPEN PLAN LIVING KITCHEN/DINER

6.9m x 6.9m (22'7" x 22'7") max overall A simply stunning bright and airy entertaining space, separated to:-

KITCHEN AREA

6.44m x 3.22m (21'1" x 10'6")



Fitted with a modern Shaker style kitchen comprising wall and base units, cupboards and drawers, solid granite work surfaces with matching up-stands and central island unit with work surface overhang to create bar stool seating. Integrated appliances include Neff double oven, Neff induction hob with extractor hood above, undercounter dishwasher, integrated fridge and integrated freezer, inset Franke stainless steel sink unit with Quooker instant hot water tap above. Pendant light fitting above island unit, further recess ceiling lighting and attractive lantern window. Beautiful aluminium framed patio door overlooking rear garden, ceiling cornice.

FAMILY AREA

6.9m x 3.46m (22'7" x 11'4") max

An excellent family living space with in-built T.V. stand and media surround with shelving either side. Aluminium framed patio doors onto rear garden, additional double glazed lantern roof light, recess ceiling lighting and decorative ceiling cornice.



UTILITY

A bespoke utility area with space and plumbing for automatic washing machine and tumble dryer, both cleverley inset under the stairs. Fitted shelving, recess ceiling lighting and wood effect porcelain floor tiles.

FIRST FLOOR

LANDING

Turned staircase with double glazed window at half stair, loft access hatch and modern pendant light fitting.

BEDROOM ONE

 $3.96m \times 2.89m (12'11" \times 9'5")$ to front of fitted wardrobe With double glazed window to front, fitted wardrobe running the length of one wall and fitted cupboards and drawers under the window, double radiator, central light fitting.



EN-SUITE SHOWER

2.53m x 1.45m (8'3" x 4'9")

Fitted with a white three piece suite comprising low flush w.c., vanity wash basin with work surface and storage cupboards beneath, large step in shower cubicle, tiled walls with tiled floor, double glazed window, recess ceiling lighting and extractor fan.

BEDROOM TWO

3.33m x 2.97m (10'11" x 9'8")

With replacement double glazed windows to rear, double radiator beneath, fitted wardrobe above and over the bed, central light fitting.



BEDROOM THREE

3.46m x 2.3m (11'4" x 7'6")

With double glazed window to rear, radiator beneath and central pendant light fitting.

BEDROOM FOUR

3.32m x 2.45m (10'10" x 8'0")