




See More Online

KFB: Key Facts For Buyers

A Guide to This Property & the Local Area **Tuesday 06th August 2024**



SPEIRS WAY, DISS, IP22

Whittley Parish | Diss

4-6 Market Hill Diss IP22 4JZ 01379640808 admin@whittleyparish.com https://www.whittleyparish.com/





Property **Overview**





Property

Туре:	Detached	Tenure:	Freehold	
Bedrooms:	3			
Floor Area:	818 ft ² / 76 m ²			
Plot Area:	0.09 acres			
Year Built :	1983-1990			
Council Tax :	Band C			
Annual Estimate:	£2,007			
Title Number:	NK105061			

Local Area

Local Authority:	Norfolk
Conservation Area:	No
Flood Risk:	
Rivers & Seas	No Risk
• Surface Water	Very Low

Estimated Broadband Speeds (Standard - Superfast - Ultrafast)

80

mb/s









Mobile Coverage: (based on calls indoors)



Satellite/Fibre TV Availability:





Gallery **Photos**






















Gallery **Photos**











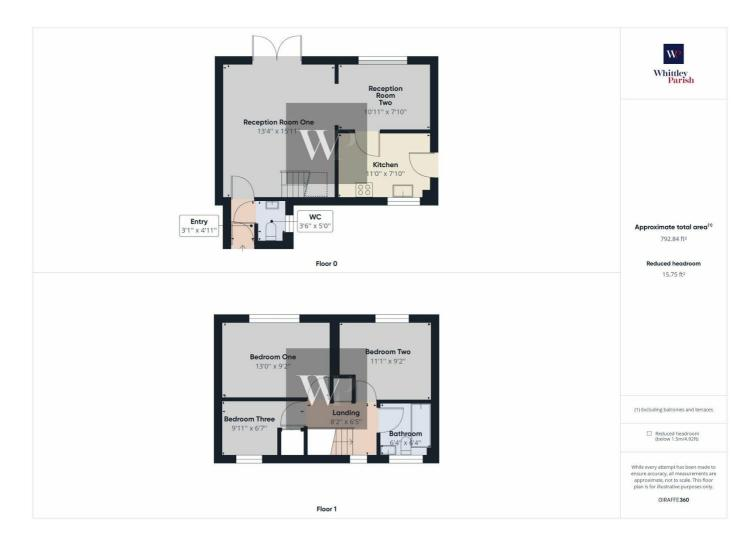




Gallery **Floorplan**



SPEIRS WAY, DISS, IP22





Property EPC - Certificate



	Spiers Way, IP22	Ene	ergy rating
	Valid until 05.11.2029		
Score	Energy rating	Current	Potential
92+	Α		
81-91	B		83 B
69-80	С		
55-68	D	68 D	
39-54	E		
21-38	F		
1-20	G		



Property EPC - Additional Data



Additional EPC Data

Property Type:	House
Build Form:	Detached
Transaction Type:	Marketed sale
Energy Tariff:	Single
Main Fuel:	Mains gas (not community)
Main Gas:	Yes
Flat Top Storey:	No
Top Storey:	0
Glazing Type:	Double glazing installed during or after 2002
Previous Extension:	1
Open Fireplace:	0
Ventilation:	Natural
Walls:	Cavity wall, as built, insulated (assumed)
Walls: Walls Energy:	Cavity wall, as built, insulated (assumed) Good
Walls Energy:	Good
Walls Energy: Roof:	Good Pitched, 75 mm loft insulation
Walls Energy: Roof: Roof Energy:	Good Pitched, 75 mm loft insulation Average
Walls Energy: Roof: Roof Energy: Main Heating: Main Heating	Good Pitched, 75 mm loft insulation Average Boiler and radiators, mains gas
Walls Energy: Roof: Roof Energy: Main Heating: Main Heating Controls:	Good Pitched, 75 mm loft insulation Average Boiler and radiators, mains gas Programmer and room thermostat
Walls Energy: Roof: Roof Energy: Main Heating: Main Heating Controls: Hot Water System: Hot Water Energy	Good Pitched, 75 mm loft insulation Average Boiler and radiators, mains gas Programmer and room thermostat From main system
Walls Energy: Roof: Roof Energy: Main Heating: Main Heating Controls: Hot Water System: Hot Water Energy Efficiency:	Good Pitched, 75 mm loft insulation Average Boiler and radiators, mains gas Programmer and room thermostat From main system Good



Area **Schools**



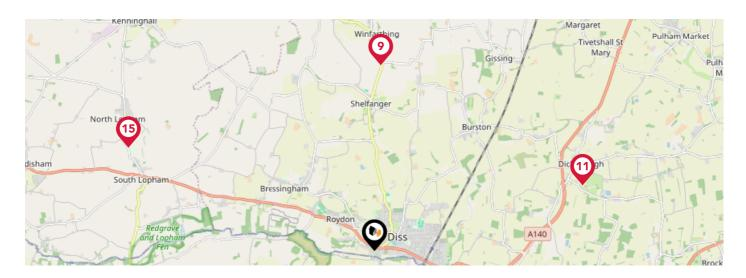


		Nursery	Primary	Secondary	College	Private
•	Roydon Primary School Ofsted Rating: Good Pupils: 265 Distance:0.46					
2	Diss Church of England Junior Academy Ofsted Rating: Good Pupils: 209 Distance:0.55					
3	Diss High School Ofsted Rating: Good Pupils: 931 Distance:0.7			\checkmark		
4	Diss Infant Academy and Nursery Ofsted Rating: Requires improvement Pupils: 164 Distance:0.72					
5	Palgrave Church of England Primary School Ofsted Rating: Good Pupils: 80 Distance:0.93					
6	Bressingham Primary School Ofsted Rating: Good Pupils: 123 Distance:2.13					
Ø	Wortham Primary School Ofsted Rating: Outstanding Pupils: 101 Distance:2.53					
8	Burston Community Primary School Ofsted Rating: Good Pupils: 36 Distance:2.67					



Area **Schools**

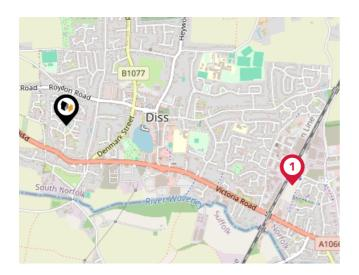




2	All Saints Church of England Voluntary Aided Primary School, Winfarthing	_		
		\checkmark		
	Ofsted Rating: Good Pupils: 71 Distance:3.36	 	 	
(10)	Mellis Church of England Primary School			
	Ofsted Rating: Good Pupils: 171 Distance:3.46			
~	Dickleburgh Church of England Primary Academy (With Pre-			
	School)	\checkmark		
	Ofsted Rating: Outstanding Pupils: 184 Distance:3.95			
(12)	Hartismere School			
	Ofsted Rating: Outstanding Pupils: 991 Distance:4.08			
(13)	St Peter and St Paul Church of England Primary School, Eye	 	 	
	Ofsted Rating: Good Pupils: 186 Distance:4.44			
	St Botolph's Church of England Voluntary Controlled Primary	 	 	
14	School	\checkmark		
•	Ofsted Rating: Good Pupils: 172 Distance:4.55		 	
(15)	St Andrew's CofE VA Primary School, Lopham	 	 	
	Ofsted Rating: Requires improvement Pupils: 57 Distance:4.82			
16	St Edmund's Primary School			
	Ofsted Rating: Good Pupils: 84 Distance:5.39			

Area Transport (National)





National Rail Stations

Pin	Name	Distance
	Diss Rail Station	1.06 miles
2	Eccles Road Rail Station	8.49 miles
3	Harling Road Rail Station	9.57 miles



Trunk Roads/Motorways

Pin	Name	Distance
1	M11 J9	44.34 miles
2	M11 J10	45.05 miles
3	M11 J11	44.74 miles
4	M11 J8	51.86 miles
5	M11 J13	44.69 miles



Airports/Helipads

Pin	Name	Distance
•	Norwich International Airport	21.55 miles
2	International Airport	21.55 miles
3	Airport Passenger Terminal	21.58 miles
4	Cambridge Airport	40.84 miles



Area Transport (Local)





Bus Stops/Stations

Pin	Name	Distance
1	Hall Hills	0.1 miles
2	Taylor Road	0.21 miles
3	Taylor Road	0.21 miles
4	Greenacres	0.17 miles
5	Factory Lane	0.28 miles



Local Connections

Pin	Name	Distance
1	Wymondham Abbey (Mid Norfolk Railway)	13.34 miles



Ferry Terminals

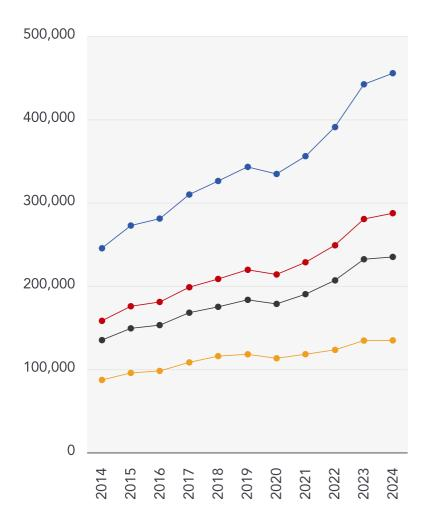
Pin	Name	Distance
•	Reedham Ferry South	22.74 miles



Market House Price Statistics



10 Year History of Average House Prices by Property Type in IP22



Detached

+85.73%

Semi-Detached

+81.75%

Terraced

+74.03%

Flat

+54.55%



Whittley Parish | Diss About Us





Whittley Parish | Diss

At Whittley Parish, we strive to offer the best experience for all of our valued clients. We employ an experienced team and support our people with the best processes, cutting edge technology, marketing and training. We continue to improve and learn from feedback to strive to be the best at what we do and achieve.

Our proactive approach combined with advertising across four major property portals (Rightmove, Zoopla, onthemarket.com and Primelocation) as well as on social media platforms; coupled with our large database of registered applicants allows us to promote our properties to the widest target market.

With family roots still at the heart of all operations, Alex Parish ensures the original ethos and vision continues to run throughout the company's core, never comprising the personal service its reputation has been built upon.



Whittley Parish | Diss **Testimonials**

Testimonial 1

It was a pleasure doing business with the Attleborough branch. Kept to every promise made and acted really fast. Made a stressful time far less stressful.

Testimonial 2

We asked Whittley Parish Diss to carry out a house valuation for us. Alex Parish came to do the job - he was kind, considerate and professional. The process was thorough but yet quick and easy for us. We couldn't ask for more - many thanks.

Testimonial 3

The whole team at Whitley Parish were first class from first introduction to final sale. With lots of estate agents in the Long Stratton area, this is the only one you need to know. Excellent would highly recommend.



/whittleyparishmanagementltd











/whittleyparish

Whittley Parish | Diss **Data Quality**

We are committed to comprehensive property data being made available upfront to make the home buying and selling process quicker, easier and cheaper. This is why we have partnered with Sprift, the UK's leading supplier of propertyspecific data.



Contains public sector information licensed under the Open Government License v3.0

The information contained within this report is for general information purposes only and to act as a guide to the best way to market your property for the asking price.

Sprift Technologies Ltd aggregate this data from a wide variety of sources and while we endeavour to keep the information up to date and correct, we make no representations or warranties of any kind, express or implied, about the completeness, accuracy, reliability, of the information or related graphics contained within this report for any purpose.

Any reliance you place on such information is therefore strictly at your own risk. In no event will we be liable for any loss or damage including without limitation, indirect or consequential loss or damage, or any loss or damage whatsoever arising from loss of data or profits arising out of, or in connection with, the use of this report.



Whittley Parish | Diss

4-6 Market Hill Diss IP22 4JZ 01379640808 admin@whittleyparish.com https://www.whittleyparish.com/



Land Registry







Historic England



Office for National Statistics





Valuation Office Agency



