



See More Online

KFB: Key Facts For Buyers

A Guide to This Property & the Local Area

Monday 22nd July 2024



LONG GREEN, WORTHAM, DISS, IP22

Whittley Parish | Diss

4-6 Market Hill Diss IP22 4JZ 01379640808 admin@whittleyparish.com https://www.whittleyparish.com/





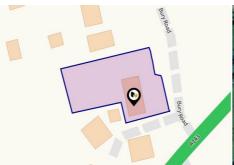




Property **Overview**









Property

Type: Detached

Bedrooms:

1,700 ft² / 158 m² Floor Area:

Plot Area: 0.31 acres Year Built: Before 1900 **Council Tax:** Band E

Annual Estimate: £2,581 **Title Number:** SK237090

Freehold Tenure:

Local Area

Local Authority: Suffolk **Conservation Area:** No

Flood Risk:

• Rivers & Seas No Risk Surface Water Very Low **Estimated Broadband Speeds**

(Standard - Superfast - Ultrafast)

73 mb/s mb/s mb/s

Mobile Coverage:

(based on calls indoors)











Satellite/Fibre TV Availability:











Gallery **Photos**





















Gallery **Photos**





















Gallery **Photos**









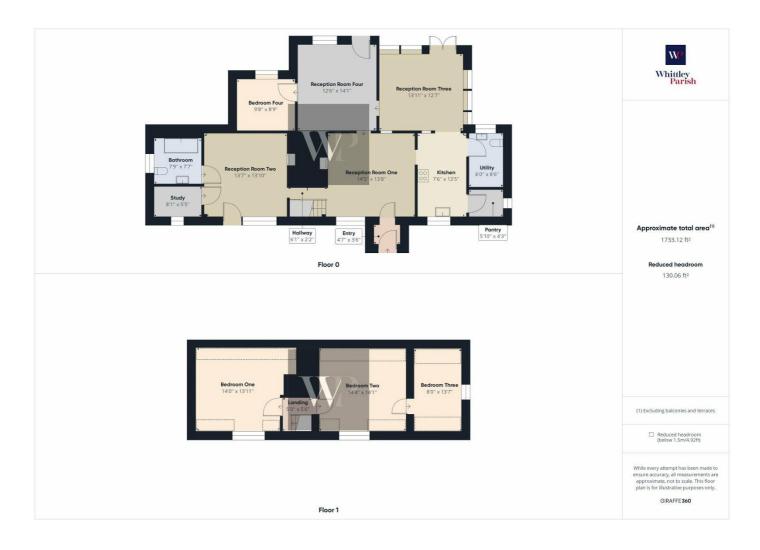








LONG GREEN, WORTHAM, DISS, IP22



Property **EPC - Certificate**



	Long Green, Wortham, IP22	Ene	ergy rating
	Valid until 22.10.2033		
Score	Energy rating	Current	Potential
92+	A		
81-91	В		
69-80	C		60 5
55-68	D	56 D	68 D
39-54	E		
21-38	F		
1-20	G		

Property

EPC - Additional Data



Additional EPC Data

Property Type: House

Build Form: Detached

Marketed sale **Transaction Type:**

Energy Tariff: Dual

Main Fuel: Oil (not community)

Main Gas: No

Flat Top Storey: No

Top Storey:

Glazing Type: Not defined

Previous Extension: 3

Open Fireplace:

Ventilation: Natural

Walls: Solid brick, as built, insulated (assumed)

Walls Energy: Good

Roof: Pitched, insulated (assumed)

Roof Energy: Good

Boiler and radiators, oil Main Heating:

Main Heating

Programmer, room thermostat and TRVs **Controls:**

Hot Water System: From main system

Hot Water Energy

Efficiency:

Average

Lighting: Low energy lighting in 85% of fixed outlets

Floors: Solid, no insulation (assumed)

Total Floor Area: 158 m^2

Area **Schools**





		Nursery	Primary	Secondary	College	Private
	Wortham Primary School					
•	Ofsted Rating: Outstanding Pupils: 101 Distance: 0.08					
	St Botolph's Church of England Voluntary Controlled Primary					
2	School		\checkmark			
	Ofsted Rating: Good Pupils: 172 Distance:2.1					
3	Mellis Church of England Primary School					
•	Ofsted Rating: Good Pupils: 171 Distance:2.18					
	Palgrave Church of England Primary School					
4	Ofsted Rating: Good Pupils: 80 Distance: 2.36		✓			
	Roydon Primary School					
9	Ofsted Rating: Requires Improvement Pupils: 265 Distance: 2.47					
	Bressingham Primary School					
•	Ofsted Rating: Good Pupils: 123 Distance:2.78					
	Diss Church of England Junior Academy					
Ψ	Ofsted Rating: Inadequate Pupils: 209 Distance: 2.97					
	Diss Infant Academy and Nursery					
8	Ofsted Rating: Good Pupils: 164 Distance:3.13		\checkmark			

Area **Schools**



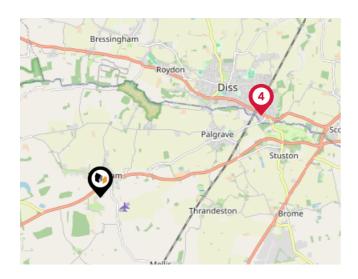


Ofsted Rating: Good Pupils: 931 Distance:3.22 Ofsted Rating: Good Pupils: 931 Distance:3.22 Ofsted Rating: Outstanding Pupils: 132 Distance:3.47 Hartismere School Ofsted Rating: Outstanding Pupils: 991 Distance:4.1 St Andrew's Cofe VA Primary School, Lopham Ofsted Rating: Good Pupils: 57 Distance:4.44 St Peter and St Paul Church of England Primary School, Eye Ofsted Rating: Good Pupils: 186 Distance:4.55 Scole Church of England Voluntary Controlled Primary School Ofsted Rating: Good Pupils: 79 Distance:4.66			Nursery	Primary	Secondary	College	Private
Gislingham Church of England Primary School Ofsted Rating: Outstanding Pupils: 132 Distance:3.47 Hartismere School Ofsted Rating: Outstanding Pupils: 991 Distance:4.1 St Andrew's CofE VA Primary School, Lopham Ofsted Rating: Good Pupils: 57 Distance:4.44 St Peter and St Paul Church of England Primary School, Eye Ofsted Rating: Good Pupils: 186 Distance:4.55 Scole Church of England Voluntary Controlled Primary School Ofsted Rating: Good Pupils: 79 Distance:4.66 Burston Community Primary School Ofsted Rating: Good Pupils: 36 Distance:5.26	9	-			abla		
Ofsted Rating: Outstanding Pupils: 132 Distance:3.47 Hartismere School Ofsted Rating: Outstanding Pupils: 991 Distance:4.1 12 St Andrew's CofE VA Primary School, Lopham Ofsted Rating: Good Pupils: 57 Distance:4.44 3 St Peter and St Paul Church of England Primary School, Eye Ofsted Rating: Good Pupils: 186 Distance:4.55 4 Scole Church of England Voluntary Controlled Primary School Ofsted Rating: Good Pupils: 79 Distance:4.66 5 Burston Community Primary School Ofsted Rating: Good Pupils: 36 Distance:5.26	<u> </u>	Ofsted Rating: Good Pupils: 931 Distance: 3.22					
Ofsted Rating: Outstanding Pupils: 132 Distance:3.47 Hartismere School Ofsted Rating: Outstanding Pupils: 991 Distance:4.1 St Andrew's CofE VA Primary School, Lopham Ofsted Rating: Good Pupils: 57 Distance:4.44 St Peter and St Paul Church of England Primary School, Eye Ofsted Rating: Good Pupils: 186 Distance:4.55 Scole Church of England Voluntary Controlled Primary School Ofsted Rating: Good Pupils: 79 Distance:4.66 Burston Community Primary School Ofsted Rating: Good Pupils: 36 Distance:5.26	10	Gislingham Church of England Primary School					
Ofsted Rating: Outstanding Pupils: 991 Distance:4.1 St Andrew's CofE VA Primary School, Lopham Ofsted Rating: Good Pupils: 57 Distance:4.44 St Peter and St Paul Church of England Primary School, Eye Ofsted Rating: Good Pupils: 186 Distance:4.55 Scole Church of England Voluntary Controlled Primary School Ofsted Rating: Good Pupils: 79 Distance:4.66 Burston Community Primary School Ofsted Rating: Good Pupils: 36 Distance:5.26	Y	Ofsted Rating: Outstanding Pupils: 132 Distance: 3.47					
Ofsted Rating: Outstanding Pupils: 991 Distance: 4.1 St Andrew's CofE VA Primary School, Lopham Ofsted Rating: Good Pupils: 57 Distance: 4.44 St Peter and St Paul Church of England Primary School, Eye Ofsted Rating: Good Pupils: 186 Distance: 4.55 Scole Church of England Voluntary Controlled Primary School Ofsted Rating: Good Pupils: 79 Distance: 4.66 Burston Community Primary School Ofsted Rating: Good Pupils: 36 Distance: 5.26	11)	Hartismere School					
Ofsted Rating: Good Pupils: 57 Distance: 4.44 St Peter and St Paul Church of England Primary School, Eye Ofsted Rating: Good Pupils: 186 Distance: 4.55 Scole Church of England Voluntary Controlled Primary School Ofsted Rating: Good Pupils: 79 Distance: 4.66 Burston Community Primary School Ofsted Rating: Good Pupils: 36 Distance: 5.26	V	Ofsted Rating: Outstanding Pupils: 991 Distance:4.1					
Ofsted Rating: Good Pupils: 57 Distance: 4.44 St Peter and St Paul Church of England Primary School, Eye Ofsted Rating: Good Pupils: 186 Distance: 4.55 Scole Church of England Voluntary Controlled Primary School Ofsted Rating: Good Pupils: 79 Distance: 4.66 Burston Community Primary School Ofsted Rating: Good Pupils: 36 Distance: 5.26	12)	St Andrew's CofE VA Primary School, Lopham					
Ofsted Rating: Good Pupils: 186 Distance:4.55 Scole Church of England Voluntary Controlled Primary School Ofsted Rating: Good Pupils: 79 Distance:4.66 Burston Community Primary School Ofsted Rating: Good Pupils: 36 Distance:5.26	Y	Ofsted Rating: Good Pupils: 57 Distance:4.44					
Ofsted Rating: Good Pupils: 186 Distance: 4.55 Scole Church of England Voluntary Controlled Primary School Ofsted Rating: Good Pupils: 79 Distance: 4.66 Burston Community Primary School Ofsted Rating: Good Pupils: 36 Distance: 5.26	13	St Peter and St Paul Church of England Primary School, Eye					
Ofsted Rating: Good Pupils: 79 Distance: 4.66 Burston Community Primary School Ofsted Rating: Good Pupils: 36 Distance: 5.26	7	Ofsted Rating: Good Pupils: 186 Distance:4.55					
Ofsted Rating: Good Pupils: 79 Distance: 4.66 Burston Community Primary School Ofsted Rating: Good Pupils: 36 Distance: 5.26	1	Scole Church of England Voluntary Controlled Primary School					
Ofsted Rating: Good Pupils: 36 Distance:5.26	9	Ofsted Rating: Good Pupils: 79 Distance: 4.66					
Ofsted Rating: Good Pupils: 36 Distance:5.26	15)	Burston Community Primary School					
All Sainte Church of England Voluntary Aided Britanni School		Ofsted Rating: Good Pupils: 36 Distance: 5.26					
All Saints Church of England voluntary Alded Primary School,	_	All Saints Church of England Voluntary Aided Primary School,					
16 Winfarthing	16)	Winfarthing		\checkmark			

Area

Transport (National)





National Rail Stations

Pin	Name	Distance
•	Diss Rail Station	3.28 miles
2	Diss Rail Station	3.28 miles
3	Diss Rail Station	3.29 miles
4	Diss Rail Station	3.29 miles



Trunk Roads/Motorways

Pin	Name	Distance
1	M11 J9	41.83 miles
2	M11 J10	42.59 miles
3	M11 J11	42.38 miles
4	M11 J8	49.26 miles
5	M11 J13	42.43 miles



Airports/Helipads

Pin	Name	Distance
1	Norwich International Airport	23.89 miles
2	International Airport	23.89 miles
3	Airport Passenger Terminal	23.93 miles
4	Norwich International Airport	23.93 miles



Area

Transport (Local)





Bus Stops/Stations

Pin	Name	Distance
1	School	0.1 miles
2	School	0.1 miles
3	Village Sign	0.17 miles
4	Village Sign	0.19 miles
5	Bus Shelter	0.2 miles



Local Connections

Pin	Name	Distance
1	Wymondham Abbey (Mid Norfolk Railway)	15.25 miles

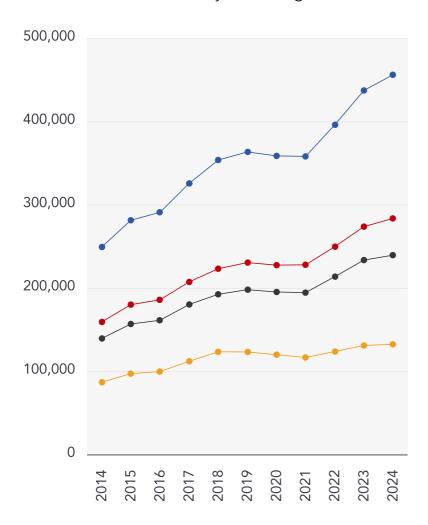


Market

House Price Statistics



10 Year History of Average House Prices by Property Type in IP22



Detached

+82.97%

Semi-Detached

+78.11%

Terraced

+71.77%

Flat

+52.51%

Whittley Parish | Diss About Us





Whittley Parish | Diss

At Whittley Parish, we strive to offer the best experience for all of our valued clients. We employ an experienced team and support our people with the best processes, cutting edge technology, marketing and training. We continue to improve and learn from feedback to strive to be the best at what we do and achieve.

Our proactive approach combined with advertising across four major property portals (Rightmove, Zoopla, onthemarket.com and Primelocation) as well as on social media platforms; coupled with our large database of registered applicants allows us to promote our properties to the widest target market.

With family roots still at the heart of all operations, Alex Parish ensures the original ethos and vision continues to run throughout the company's core, never comprising the personal service its reputation has been built upon.



Whittley Parish | Diss **Testimonials**



Testimonial 1



It was a pleasure doing business with the Attleborough branch. Kept to every promise made and acted really fast. Made a stressful time far less stressful.

Testimonial 2



We asked Whittley Parish Diss to carry out a house valuation for us. Alex Parish came to do the job - he was kind, considerate and professional. The process was thorough but yet quick and easy for us. We couldn't ask for more - many thanks.

Testimonial 3



The whole team at Whitley Parish were first class from first introduction to final sale. With lots of estate agents in the Long Stratton area, this is the only one you need to know. Excellent would highly recommend.



/whittleyparishmanagementltd



/whittleyparish



/whittleyparish/?hl=en

Whittley Parish | Diss Data Quality

We are committed to comprehensive property data being made available upfront to make the home buying and selling process quicker, easier and cheaper. This is why we have partnered with Sprift, the UK's leading supplier of property-specific data.



Contains public sector information licensed under the Open Government License v3.0

The information contained within this report is for general information purposes only and to act as a guide to the best way to market your property for the asking price.

Sprift Technologies Ltd aggregate this data from a wide variety of sources and while we endeavour to keep the information up to date and correct, we make no representations or warranties of any kind, express or implied, about the completeness, accuracy, reliability, of the information or related graphics contained within this report for any purpose.

Any reliance you place on such information is therefore strictly at your own risk. In no event will we be liable for any loss or damage including without limitation, indirect or consequential loss or damage, or any loss or damage whatsoever arising from loss of data or profits arising out of, or in connection with, the use of this report.



Whittley Parish | Diss

4-6 Market Hill Diss IP22 4JZ 01379640808

admin@whittleyparish.com https://www.whittleyparish.com/





















