



See More Online

## KFB: Key Facts For Buyers

A Guide to This Property & the Local Area

Tuesday 01st October 2024



**LONG MEADOW DRIVE, DISS, IP22** 

#### Whittley Parish | Diss

4-6 Market Hill Diss IP22 4JZ 01379640808 admin@whittleyparish.com https://www.whittleyparish.com/



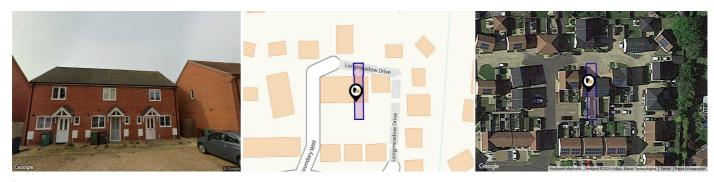






## Property Overview





#### **Property**

**Type:** Terraced

Bedrooms: 2

**Floor Area:**  $645 \text{ ft}^2 / 60 \text{ m}^2$ 

**Plot Area:** 0.03 acres

Year Built: 2015
Council Tax: Band B
Annual Estimate: £1,756

Title Number: NK449415

**Tenure:** Freehold

#### **Local Area**

Local Authority: Norfolk
Conservation Area: No

Flood Risk:

Rivers & Seas
 No Risk

Surface Water Medium

**Estimated Broadband Speeds** 

(Standard - Superfast - Ultrafast)

16 60

mb/s mb/s

3

1

\*



10000

mb/s

#### **Mobile Coverage:**

(based on calls indoors)











Satellite/Fibre TV Availability:













## Gallery **Photos**






















# Gallery **Photos**


















#### **LONG MEADOW DRIVE, DISS, IP22**



# Property **EPC - Certificate**



	IP22	End	ergy rating
	Valid until 28.06.2025		
Score	Energy rating	Current	Potential
92+	A	96   A	97   A
81-91	В		
69-80	C		
55-68	D		
39-54	E		
21-38	F		
1-20	G		

### Property

#### **EPC - Additional Data**



#### **Additional EPC Data**

Property Type: House

**Build Form:** Mid-Terrace

**Transaction Type:** New dwelling

**Energy Tariff:** Standard tariff

Main Fuel: Mains gas - this is for backwards compatibility only and should not be used

Flat Top Storey: No

**Top Storey:** 0

**Previous Extension:** 0

**Open Fireplace:** 0

Walls: Average thermal transmittance 0.28 W/m-¦K

Walls Energy: Very Good

**Roof:** Average thermal transmittance 0.15 W/m-¦K

**Roof Energy:** Good

**Main Heating:** Boiler and radiators, mains gas

Main Heating Controls:

Programmer and at least two room thermostats

**Hot Water System:** From main system

**Hot Water Energy** 

**Efficiency:** 

Good

**Lighting:** Low energy lighting in all fixed outlets

Floors: Average thermal transmittance 0.17 W/m-¦K

**Total Floor Area:** 60 m<sup>2</sup>

## Area **Schools**





		Nursery	Primary	Secondary	College	Private
1	Roydon Primary School Ofsted Rating: Good   Pupils: 261   Distance:0.33		igstyle igytyle igstyle igytyle igytyle igytyle igytyle igstyle igytyle igytyle igytyle igytyle igytyle igytyle igstyle igytyle			
2	Diss Church of England Junior Academy Ofsted Rating: Good   Pupils: 189   Distance: 0.67		✓			
3	Diss High School Ofsted Rating: Good   Pupils: 941   Distance:0.79			$\checkmark$		
4	Diss Infant Academy and Nursery  Ofsted Rating: Requires improvement   Pupils: 116   Distance:0.83		lacksquare			
5	Palgrave Church of England Primary School Ofsted Rating: Good   Pupils: 82   Distance:1.02		$\checkmark$			
<b>6</b>	Bressingham Primary School Ofsted Rating: Good   Pupils: 142   Distance:2		igstar			
7	Wortham Primary School Ofsted Rating: Outstanding   Pupils: 102   Distance:2.5					
8	Burston Community Primary School Ofsted Rating: Good   Pupils: 36   Distance:2.7		$\bigcirc$			

## Area **Schools**





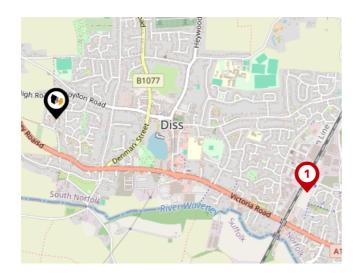
		Nursery	Primary	Secondary	College	Private
9	Scole Church of England Primary Academy Ofsted Rating: Good   Pupils: 51   Distance: 2.74		<b>▽</b>			
10	All Saints Church of England Voluntary Aided Primary School, Winfarthing Ofsted Rating: Good   Pupils: 27   Distance: 3.31		$\checkmark$			
<b>11</b>	Mellis Church of England Primary School Ofsted Rating: Good   Pupils: 154   Distance:3.5		$\checkmark$			
12	Dickleburgh Church of England Primary Academy (With Pre-School) Ofsted Rating: Outstanding   Pupils: 187   Distance:4.04		$\checkmark$			
13	Hartismere School Ofsted Rating: Outstanding   Pupils: 1063   Distance: 4.19			$\checkmark$		
14)	St Botolph's Church of England Voluntary Controlled Primary School Ofsted Rating: Good   Pupils: 177   Distance:4.48		$\checkmark$			
15)	St Peter and St Paul Church of England Primary School, Eye Ofsted Rating: Good   Pupils: 181   Distance:4.55		$\checkmark$			

**St Andrew's CofE VA Primary School, Lopham**Ofsted Rating: Requires improvement | Pupils: 25 | Distance:4.7

### Area

### **Transport (National)**





#### National Rail Stations

Pin	Name	Distance
1	Diss Rail Station	1.18 miles
2	Attleborough Rail Station	9.93 miles
3	Eccles Road Rail Station	8.37 miles



#### Trunk Roads/Motorways

Pin	Name	Distance
1	M11 J9	44.27 miles
2	M11 J10	44.97 miles
3	M11 J11	44.66 miles
4	M11 J8	51.82 miles
5	M11 J13	44.6 miles



#### Airports/Helipads

Pin	Name	Distance	
1	Southend-on-Sea	58.43 miles	
2	Stansted Airport	48.96 miles	
3	Manston	72.21 miles	
4	Luton Airport	71.4 miles	



### Area

### **Transport (Local)**





#### Bus Stops/Stations

Pin	Name	Distance
<b>(</b>	Greenacres	0.05 miles
2	Hall Hills	0.18 miles
3	Taylor Road	0.29 miles
4	Taylor Road	0.29 miles
5	Factory Lane	0.29 miles



#### **Local Connections**

Pin	Name	Distance
1	Wymondham Abbey (Mid Norfolk Railway)	13.28 miles



#### Ferry Terminals

Pin	Name	Distance
1	Reedham Ferry South	22.8 miles

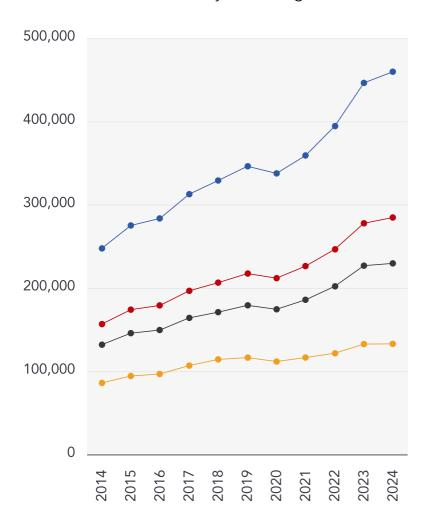


### Market

### **House Price Statistics**



10 Year History of Average House Prices by Property Type in IP22



Detached

+85.73%

Semi-Detached

+81.75%

Terraced

+74.03%

Flat

+54.55%

## Whittley Parish | Diss About Us





#### Whittley Parish | Diss

At Whittley Parish, we strive to offer the best experience for all of our valued clients. We employ an experienced team and support our people with the best processes, cutting edge technology, marketing and training. We continue to improve and learn from feedback to strive to be the best at what we do and achieve.

Our proactive approach combined with advertising across four major property portals (Rightmove, Zoopla, onthemarket.com and Primelocation) as well as on social media platforms; coupled with our large database of registered applicants allows us to promote our properties to the widest target market.

With family roots still at the heart of all operations, Alex Parish ensures the original ethos and vision continues to run throughout the company's core, never comprising the personal service its reputation has been built upon.



## Whittley Parish | Diss **Testimonials**



#### **Testimonial 1**



It was a pleasure doing business with the Attleborough branch. Kept to every promise made and acted really fast. Made a stressful time far less stressful.

**Testimonial 2** 



We asked Whittley Parish Diss to carry out a house valuation for us. Alex Parish came to do the job - he was kind, considerate and professional. The process was thorough but yet quick and easy for us. We couldn't ask for more - many thanks.

**Testimonial 3** 



The whole team at Whitley Parish were first class from first introduction to final sale. With lots of estate agents in the Long Stratton area, this is the only one you need to know. Excellent would highly recommend.



/whittleyparishmanagementltd



/whittleyparish



/whittleyparish/?hl=en



## Whittley Parish | Diss Data Quality

We are committed to comprehensive property data being made available upfront to make the home buying and selling process quicker, easier and cheaper. This is why we have partnered with Sprift, the UK's leading supplier of property-specific data.



## Contains public sector information licensed under the Open Government License v3.0

The information contained within this report is for general information purposes only and to act as a guide to the best way to market your property for the asking price.

Sprift Technologies Ltd aggregate this data from a wide variety of sources and while we endeavour to keep the information up to date and correct, we make no representations or warranties of any kind, express or implied, about the completeness, accuracy, reliability, of the information or related graphics contained within this report for any purpose.

Any reliance you place on such information is therefore strictly at your own risk. In no event will we be liable for any loss or damage including without limitation, indirect or consequential loss or damage, or any loss or damage whatsoever arising from loss of data or profits arising out of, or in connection with, the use of this report.



#### Whittley Parish | Diss

4-6 Market Hill Diss IP22 4JZ 01379640808

admin@whittleyparish.com https://www.whittleyparish.com/





















