

A two bedroom semi-detached cottage with pretty garden, located on Bakers Lane, in the centre of the highly desirable village of Orford. Guide Price £350,000 Freehold Ref: P7124/C

Rowan Cottage Bakers Lane Orford Suffolk IP12 2LE



Sitting/dining room, kitchen, downstairs bathroom and two first floor double bedrooms. 55' x 30' south-east facing rear garden. Timber shed.

Contact Us

Clarke and Simpson Well Close Square Framlingham Suffolk IP13 9DU T: 01728 724200

> And The London Office 40 St James' Place London SW1A 1NS

email@clarkeandsimpson.co.uk www.clarkeandsimpson.co.uk

Location

Rowan Cottage is situated on Bakers Lane which is in the very heart of the highly desirable village of Orford. The garden lies immediately adjacent to the village butchers shop. Orford is considered one of East Suffolk's most desirable destinations. The village has much to offer in terms of shops, cafes, pubs and restaurants. The village also boasts the Pump Street Bakery and Butley Orford Oysterage which is run by the Pinney family. There are various pubs including The King's Head, the Jolly Sailor and The Crown and Castle. The village has a distinct twelfth century castle and in addition is St Bartholomew's Church. There is sailing on the River Ore. Within easy driving distance are Snape (6 miles), Aldeburgh (10 miles), Woodbridge (12 miles) and Wickham Market (10 miles). The county town of Ipswich lies 18 miles to the east. East coast trains from Wickham Market, Melton or Woodbridge connect at Ipswich and onto London's Liverpool Street Station taking just over the hour.

Description

Rowan Cottage, is a period, semi-detached house which is believed to date from the 1850s. It is of brick construction with brick elevations to the front and rear and with rendered elevations to the side which is adorned by Wisteria. Internally, there is a sitting/dining room, a kitchen, bathroom and two first floor double bedrooms. While some may choose to use the cottage as it is, some prospective buyers will wish to carry out a full refurbishment programme.

Outside the cottage has a pretty garden with a storage shed. On the land to the rear of Rowan Cottage is a dwelling known as the Smokehouse and its associated garden. The Smokehouse has planning permission to be extended at ground floor level. Plans are available from the agents.

The Accommodation The Cottage

A front door off Bakers Lane opens to the

Sitting/Dining Room 17' x 12' (5.16m x 3.66m)

North-west and south-east facing windows. Brick fireplace with timber surround flanked on one side by a built in cupboard. Night storage heater. Door opens to the



Kitchen 10'7 x 7'6 (3.23m x 3.29m)

Fitted with high and low level wall units with space and plumbing for a washing machine and electric cooker and fridge. Roll edge work surface with stainless steel sink with drainer and mixer taps above. South, west facing window to the rear of the property. Partially glazed south-east facing UPVC door opening to the garden. A door opens to the



Hallway

Stairs to the first floor landing. Hot water tank. A door opens to the

Bathroom

Comprising bath with electric shower above, WC and hand wash basin. Wall mounted electric fan heater. South-east and south- west facing window.



The stairs in the ground floor hallway lead to the

First Floor

Landing

South-west facing first floor landing. South-west facing window to the rear of the property. Hatch to roof space. Built-in storage cupboard and doors to the two bedrooms.

Bedroom One 13'7 x 12' (4.14m x 3.66m)

A dual aspect double bedroom with north-east and south-east facing windows with pleasant views. Night storage heater.



Bedroom Two 10'7 x 7'7 (3.23m x 2.31m)

A second dual aspect double bedroom with south-east and south- west facing window.




Outside

To the south-east of the cottage is a pretty and private garden. This is predominantly laid to lawn and enclosed by mature hedging and fencing. It is home to a Rowan Tree and contains a timber shed measuring $15'2 \ge 6'8$. It has power and light connected. The garden measure approximately 55' $\ge 30'$.





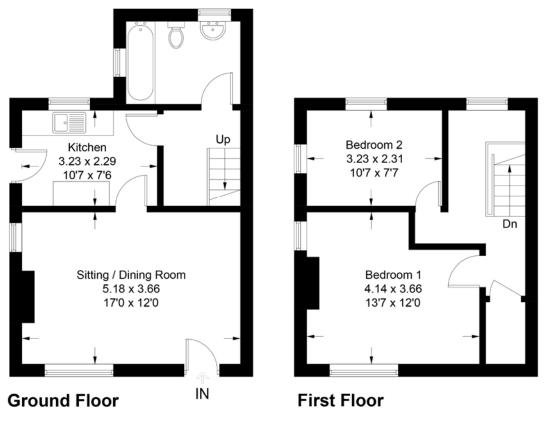




Rowan Cottage, Orford



Approximate Gross Internal Area = 70.2 sq m / 756 sq ft



For identification purposes only. Not to scale. Copyright fullaspect.co.uk Produced for Clarke and Simpson

Viewing Strictly by appointment with the agent.

Services Mains water, drainage and electricity. Night storage heaters.

EPC Rating = F (copy available from the agents upon request)

Council Tax Band C; £1,789.71 payable per annum 2023/2024

Local Authority East Suffolk Council; East Suffolk House, Station Road, Melton, Woodbridge, Suffolk IP12 1RT; Tel: 0333 016 2000

NOTES

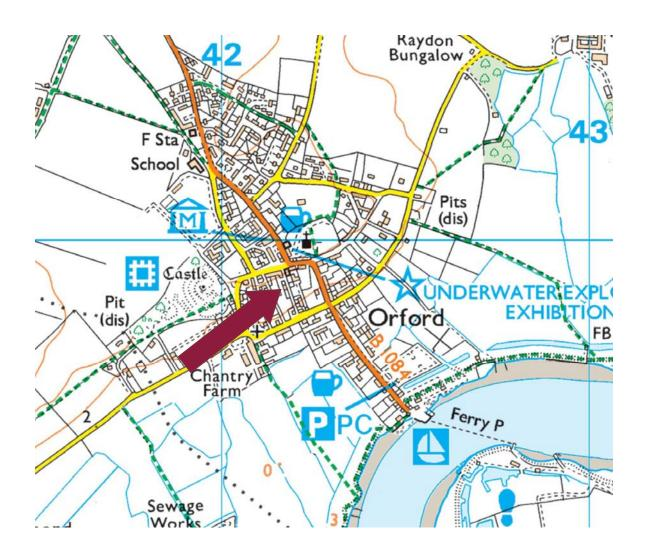
- 1. Every care has been taken with the preparation of these particulars, but complete accuracy cannot be guaranteed. If there is any point, which is of particular importance to you, please obtain professional confirmation. Alternatively, we will be pleased to check the information for you. These Particulars do not constitute a contract or part of a contract. All measurements quoted are approximate. The Fixtures, Fittings & Appliances have not been tested and therefore no guarantee can be given that they are in working order. Photographs are reproduced for general information and it cannot be inferred that any item shown is included. No guarantee can be given that any planning permission or listed building consent or building regulations have been applied for or approved. The agents have not been made aware of any covenants or restrictions that may impact the property, unless stated otherwise. Any site plans used in the particulars are indicative only and buyers should rely on the Land Registry/transfer plan.
- 2. The Money Laundering, Terrorist Financing and Transfer of Funds (Information on the Payer) Regulations 2017 require all Estate Agents to obtain sellers' and buyers' identity.



Directions

Proceed into Orford and if parking on the Market Hill, walk onto Bakers Lane between the Town Hall and Butley Orford Oysterage. Rowan Cottage will be found a short way along on the right hand side.

For those using the What3Words app: ///reverses.shipyards.group



Need to sell or buy furniture? If so, our Auction Centre would be pleased to assist - please call 01728 746323.











